Fundamentals of Computer Graphics: Introduction and Overview

#### Hong Qin Department of Computer Science Center for Visual Computing (CVC) Stony Brook University (SUNY Stony Brook)





## Reading

- Chapter 1: A survey of computer graphics and its many applications
- Pay attention to various applications: graphs and charts; computed-aided design; virtual-reality environments; data visualizations; education and training; computer art; digital entertainment; image processing; graphical user interfaces!





## Reading

- Chapter 2: Computer Graphics Hardware!
- Key concepts include: video display devices; graphics display via rasterization; raster-scan systems; graphics workstations; viewing systems via graphics display; graphics input devices; hard-copy devices; network-related issues; graphics over the Internet!!!
- Rasterization is the key concept!!!





## Reading

- Chapter 3: Computer Graphics Software!!!
- Key concepts include: geometric coordinate systems and representations; graphics library and functions; software (graphics) packages; OpenGL!
- Introduction to OpenGL (pay special attention to Section 3.5)
- Practice on a simple graphics program shown on pages 40-48!



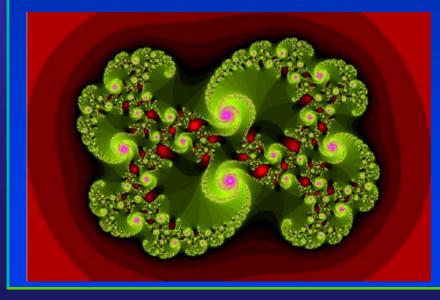
### **Presentation Outline**

- Computer graphics as a basic computational tool for visual computing
- Various applications
- 3D graphics pipeline
- Programming basics



## What is Computer Graphics?

- The creation of, manipulation of, analysis of, and interaction with pictorial representations of objects and data using computers.
   Dictionary of Computing
- A picture is worth a thousand words.



#### - Chinese Proverb

1000 words (or just 94 words), many letters though...

It looks like a swirl. There are smaller swirls at the edges. It has different shades of red at the outside, and is mostly green at the inside. The smaller swirls have purple highlights. The green has also different shades. Each small swirl is composed of even smaller ones. The swirls go clockwise. Inside the object, there are also red highlights. Those have different shades of red also. The green shades vary in a fan, while the purple ones are more uni-color. The green shades get darker towards the outside of the fan ...





## **Computer Graphics Definition**

#### • What is Computer Graphics?

(Realistic) Pictorial synthesis of real and/or imaginary objects from their computer-based models (or datasets)

#### • Fundamental, core elements of computer graphics

- Modeling: representation choices, geometric processing
- Rendering: geometric transformation, visibility, simulation of light
- Interaction: input/output devices, tools
- Animation: lifelike characters, natural phenomena, their interactions, surrounding environments
- So, we are focusing on computer graphics hardware, software, and mathematical foundations
- Computer Graphics is computation
  - A new method of visual computing
- Why is Computer Graphics useful and important?



# Why Computer Graphics?

- About 50% of the brain neurons are associated with vision
- Dominant form of computer output
- Enable scientists (also engineers, physicians, and general users) to observe their simulation and computation
- Enable them to describe, explore, and summarize their datasets (models) and gain insights
- Enrich the discovery process and facilitate new inventions



# Why Computer Graphics?

- Many applications (In essence, computer graphics is application-driven), so computer graphics is useful
  - Entertainment: Movies, Video games
  - Graphical user interface (GUI)
  - Computer aided design and manufacturing (CAD/CAM)
  - Engineering analysis and business
  - Medical applications
  - Computer Art
  - Engineering Analysis
  - Scientific visualization / simulation
  - Virtual Reality

others





## Entertainment







#### Movies

- If you can image it, it can be done with computer graphics! 0
- More than one billion dollars on special effects. •
- No end in sight for this trend! •





3

NY BR STATE UNIVERSITY OF NEW YORK

ST

тε

#### Movies



"The Day After Tomorrow"

Department of Computer Science Center for Visual Computing

#### **CSE328**



#### Video Games

- Important driving force
- Focus on interactivity
- Try to avoid computation and use various tricks



Center for Visual Computing

STATE UNIVERSITY OF NEW YORK

#### Games



Quake III



**Metroid Pride** 





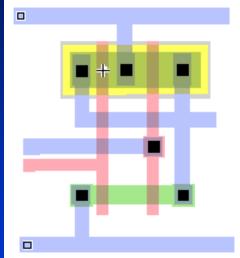
Department of Computer Science Center for Visual Computing



STATE UNIVERSITY OF NEW YORK

## **Computer-Aided Design**

- Significant impact on the design process
- Mechanical, electronic design
  - entirely on computer
- Architectural and product design
  - Migrate to the computer












# **Engineering Design**

- Engineering & Architecture Software
- Buildings, aircraft, automobile, computers, appliances, etc.
- Interactive design (mesh editing, wire-frame display, etc.)
- Standard shape database
- Design of structural component through numerical simulation of the physical operating environment
- Testing: real-time animations



Courtesy of Lana Rushing, Engineering Animation, Inc.







## **Textile Industry**

- Fashion design
- Real-time cloth animation
- Web-based virtual try-on
   applications





Department of Computer Science Center for Visual Computing **CSE328** 

Courtesy of Thalmann, Switzerland STATE UNIVERSITY OF NEW YORK

# Architectural Design

- Architecture, Engineering, Construction
- Final product appearance: surface rendering, realistic lighting
- Construction planning: architects, clients can study appearance before actual construction




Courtesy of Craig Mosher & Ron Burdock, Peripheral Vision Animations





#### **Architectural Geometry**







## **Urban Structure and Modeling**







# Graphical User Interface: GUI

- Integral part of everyday computing
- Graphical elements everywhere
  - Windows, cursors, menus, icons, etc
- Nearly all professional programmers must have an understanding of graphics in order to accept input and present output to users.



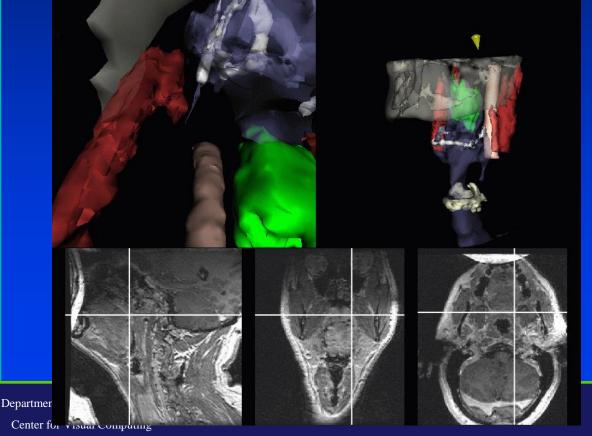






## **Medical Applications**

- Significant role in saving lives
- Training, education, diagnosis, treatment



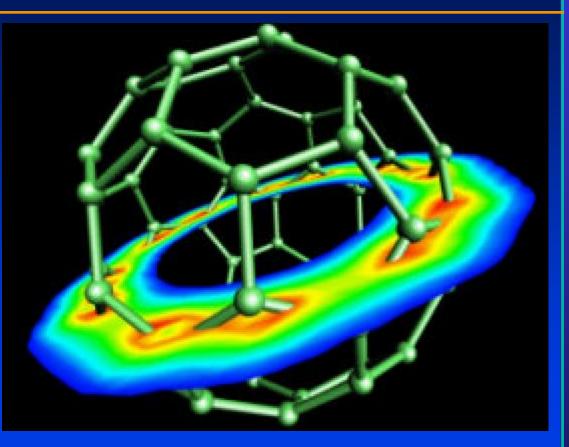
Creation of complete, *m* anatomically detailed 3D representation of human bodies.



The Visible Human Projec

## **Scientific Visualization**

- Scientific data representation
- Picture vs. stream of numbers
- Techniques: contour plots, color coding, constant value surface rendering, custom shapes



Display of a 2D slice through the total electron density of C-60; Created by Cary Sandvig of SGI

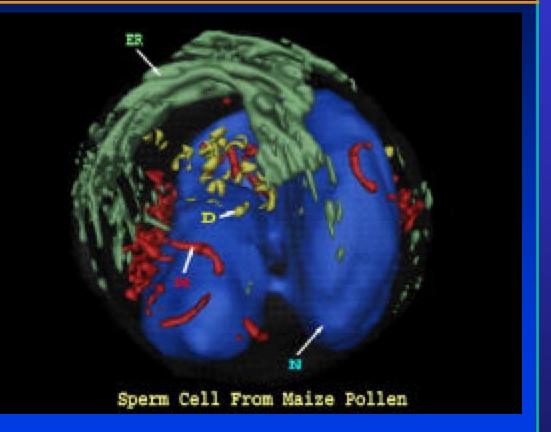






## **Scientific Visualization**

- Life Sciences
- Providing quantitative, three dimensional electron microscopy.
- Scientists can see structures as they were before being sectioned for viewing in the electron microscope.




Courtesy of H. Lloyd Mogensen, Northern Arizona University



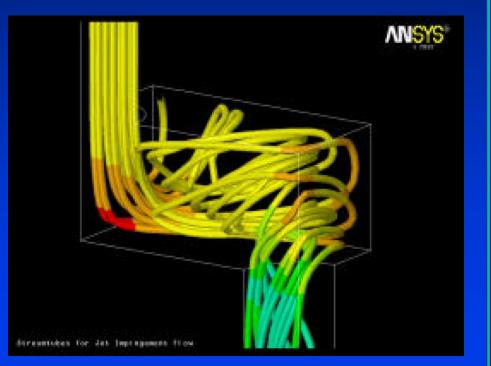


### Scientific Visualization / Simulation

Electromagnetic potential field



#### Computational Fluid Dynamics (CFD)



#### Courtesy of Mark Toscinski and Paul Tallon

ST NY BR K STATE UNIVERSITY OF NEW YORK



# Virtual Reality

- User interacts with objects in a • 3D scene
- Special devices (input, output) •
- Virtual walkthroughs •
- Equipment training (pilots, • surgeons, etc.)



#### Force reflecting gripper





#### Haptic devices








# Virtual Reality

• Virtual tour of historical remains

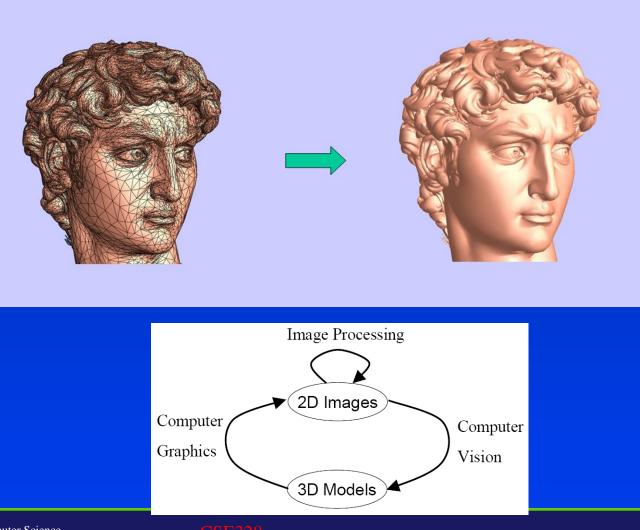


Department of Computer Science Center for Visual Computing

CSE32

Virtual tour of Ancient Olympia, Courtes Torson BR • • K

#### Image Processing, Analysis, and Synthesis





• Escher Drawing

 Combine interlocking shapes with tessellation to convey the beauty in structure and infinity




Image courtesy of Escher








ST NY BR K STATE UNIVERSITY OF NEW YORK



- Fine arts, commercial art
- Artistic tools for digital art:
  - Mathematical software (Matlab, Mathematica)
  - CAD software
  - Sculpting, painting, calligraphy systems.
- Graphical user interfaces
- Special input devices (pressure-sensitive stylus, graphical tablet, etc.)



Baxter and Scheib demonstate their haptic art kit, at UNC







#### • Digital Painting




Department of Computer Science Center for Visual Computing

**CSE32**8



• Digital Calligraphy



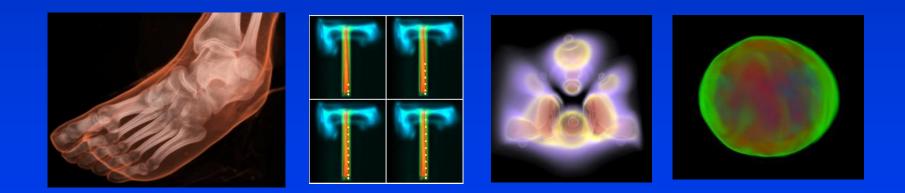
Center for Visual Computing

Courtesy of Tai et al.

ST NY BR K STATE UNIVERSITY OF NEW YORK

## Why Visualization

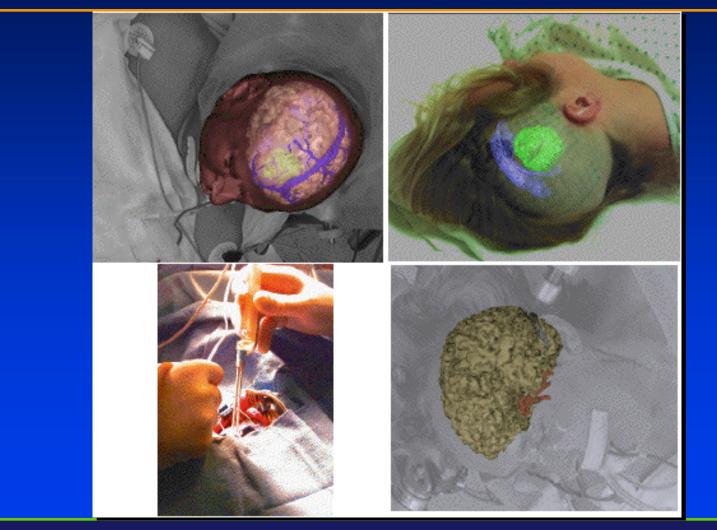
Visualization is a method of extracting meaningful information from complex or voluminous datasets through the use of interactive graphics and imaging







# Augmented Reality in Neurosurgery







## Why Visualization

- Enable scientists (also engineers, physicians, general users) to observe their simulation and computation
- Enable them to describe, explore, and summarize their datasets (models) and gain insights
- Offer a method of SEEING the UNSEEN
- Reason about quantitative information
- Enrich the discovery process and facilitate new inventions



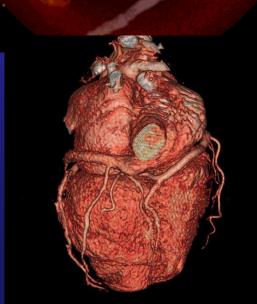
## Why Visualization

- Analyze and communicate information
- Revolutionize the way scientists/engineers/physicians conduct research and advance technologies
- About 50% of the brain neurons are associated with vision
- The gigabit bandwidth of human eye/visual system permits much faster perception of visual information and identify their spatial relationships than any other modes
  - Computerized human face recognition

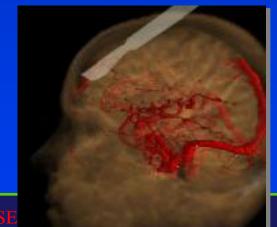




# Medicine and Health-care



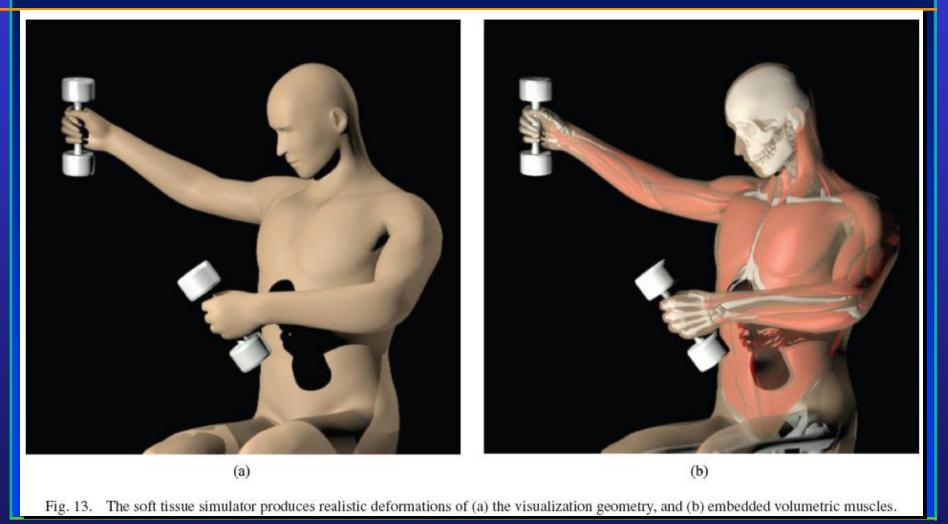








# **Biomechanical Modeling of Human**



Department of Computer Science Center for Visual Computing **CSE**328

ST NY BR K

# **Graphics Examples**
















## **Graphics Examples: Representation**



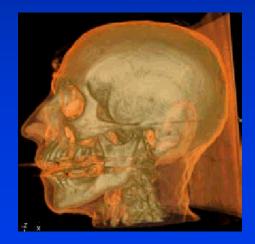






Points



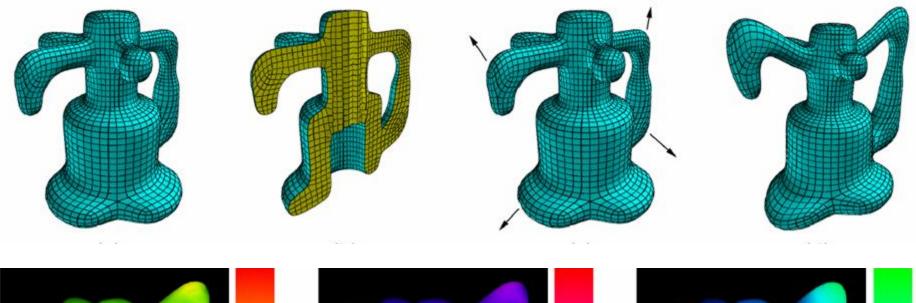


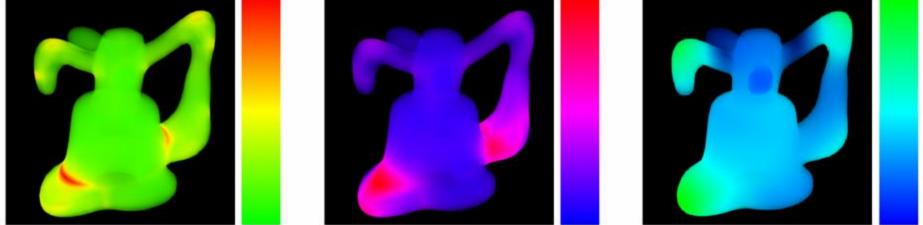
### Volumes

ST NY BR K













# **Different Perspectives**

### Application-oriented

- Motivation, driven by real problems
- E.g. scientific visualization, simulation, animation, virtual reality, computer-aided design, ....

### Mathematics-oriented

- Mathematical elements
- E.g. computational geometry, differential geometry, PDEs, ....

### Programming-oriented

- Modeling and rendering primitives: triangle mesh, point clouds, splines, ....
- Basic procedural routines: edge flip, edge collapse, subdivision routines, ....

### System-oriented

- Architecture, hardware, and software components
- E.g. graphics workstation, cluster, GPU, ....



# **Presentation Outline**

• 3D graphics pipeline





### What's Computer Graphics Course All About?

Not!

Paint and Imaging packages (Adobe Photoshop) Cad packages (AutoCAD) Rendering packages (Lightscape) Modeling packages (3D Studio MAX) Animation packages (Digimation)





## What's Computer Graphics All About?

- Graphics programming and algorithms
  - OpenGL, Glut, rendering ...
- Graphics data structures
  - polygonal mesh, half-edge structure...
- Applied geometry, modeling
  - Curve, surfaces, transformation, projection...

### Well, it is a Computer Science course!

Department of Computer Science Center for Visual Computing **CSE328** 



## **Basic Elements of Computer Graphics**


- Graphics modeling: representation choices
- Graphics rendering: geometric transformation, visibility, discretization, simulation of light, etc.
- Graphics interaction: input/output devices, tools
- Animation: lifelike characters, their interactions, surrounding environments

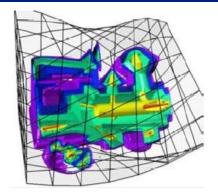


# **Two Basic Questions**

### • What to render?

- Scene representation
- Modeling techniques
- Animation, simulation





### • How to put it on the screen?

- Projection

• • •

- Visibility
- Illumination and shading





Department of Computer Science Center for Visual Computing

- ....

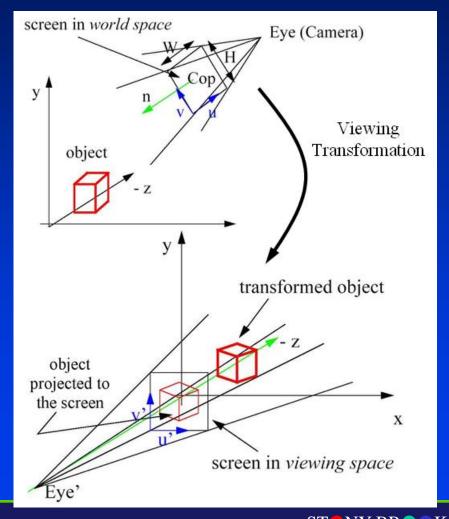
CSE32

- Hardware, system architecture
  - Basic display devices
  - Raster-scan system (rasterization)
  - Input / output devices: keyboard, mouse, haptics, data glove, scanner, ...
  - Software packages: graphics functions and library, standards, APIs, special-purpose software





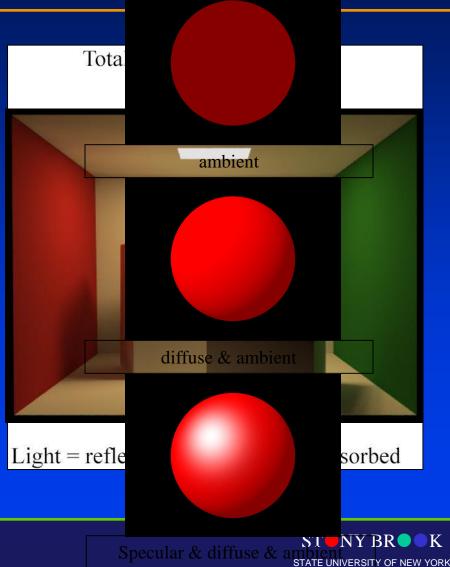
- 2D / 3D transformation and viewing
  - 3D viewing pipeline
  - Multiple coordinate system and their transformation
  - Projection: parallel, perspective
  - Mathematical (matrix) representations and operations (for matrices and vectors)





Department of Computer Science Center for Visual Computing **CSE328** 

- Illumination and shading
  - Light properties, light simulation
  - Local illumination (ambient, diffuse, specular)
  - Global illumination (raytracing)



### • Ray-casting and ray-tracing


- Creating photorealistic rendering images







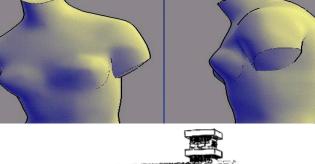
# Non-Photorealistic Rendering (NPR) --- an advanced topic



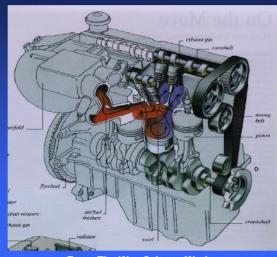
ST NY BR K



# More NPR Examples



### **Illustrators Use of Lines**

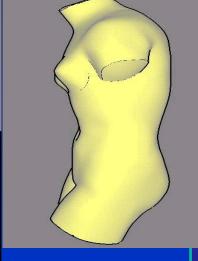


From The Way Science Works, Courtesy of Macmillan Reference USA.



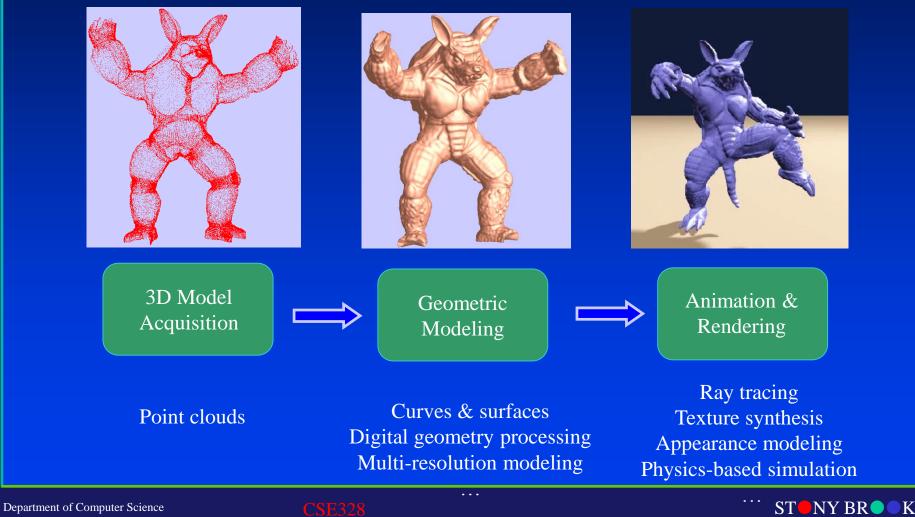
From Technical Illustration by Judy







# **3D Graphics Pipeline**

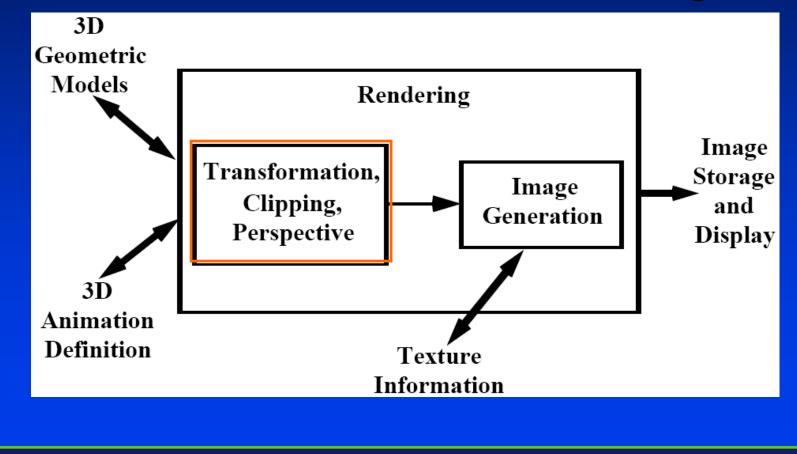


Center for Visual Computing

STATE UNIVERSITY OF NEW YORK

# **Graphics Rendering**

### • Conversion of a 3D scene into a 2D image

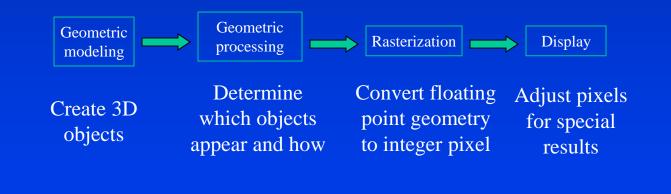


Department of Computer Science Center for Visual Computing CSE32

ST NY BR K STATE UNIVERSITY OF NEW YORK

## **Rendering Pipeline**

- Build a pipeline (a computer architectural approach)
- Process 3D information in a series of steps
- Each step generates results for the next one



Department of Computer Science Center for Visual Computing ST NY BR K STATE UNIVERSITY OF NEW YORK

## The Camera Analogy

Viewing:	position camera	position viewing volume	tripod	viewing
Modeling:	position model	position model	model	positioning the models
Projection:	choose lens	choose v.v. shape	lens	projection
Viewport:	choose photo size	choose portion of screen	photograph	determining shape of viewing volume viewport
artment of Computer Science	CSE328			

With a Camera


Center for Visual Computing


Depar

STATE UNIVERSITY OF NEW YORK

With a Computer

- Geometric models
  - Curves, surfaces, solids
  - Polygonal models
  - Parametric representations
  - Implicit representations
  - Boundary representations
  - Boolean operations
     (union, subtraction, ....)
  - Interactive editing, dynamic deformation



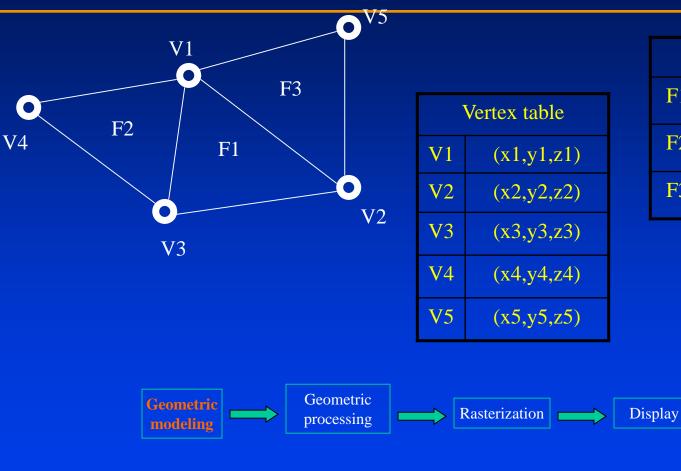




**CSE32**8

STATE UNIVERSITY OF NEW YORK

### How Do We Represent Triangles?



Face table		
<b>F</b> 1	V1,V3,V2	
F2	V1,V4,V3	
F3	V5,V1,V2	

Department of Computer Science Center for Visual Computing **CSE328** 




## **3D Models**

• Arbitrary shapes can be triangulated!

### Polygonal approximation of surfaces





Any 2D shape (or 3D surface) can be approximated with locally linear polygons. To improve, we only need to increase the number of edges

Department of Computer Science Center for Visual Computing CSE32

eometric

modeling

Geometric processing

Rasterization

Display



## How Do We Represent Triangles?

	<pre>Vertex 1 0.6036570072 0.4613159895 0.07038059831 Vertex 2 0.6024590135 0.4750890136 0.07134509832 Vertex 3 0.6083189845 0.4888899922 0.07735790312 Vertex 4 0.611634016 0.5039420128 0.08098520339 Vertex 5 0.6236299872 0.5097290277 0.09412530065 Vertex 6 0.633580029 0.5194600224 0.1063940004 Vertex 7 0.6350849867 0.5272089839 0.1108580008 Vertex 8 0.6459569931 0.5308039784 0.1247610003 Vertex 9 0.6456980109 0.5446619987 0.1324290037 Vertex 10 0.6566579938 0.5420470238 0.1465270072 Vertex 11 0.6629710197 0.5443329811 0.1586650014 Vertex 12 0.671701014 0.541383028 0.1747259945 Vertex 13 0.6746420264 0.5451539755 0.1851660013 Vertex 14 0.6825680137 0.5424500108 0.206724003 Vertex 15 0.6884790063 0.5414119959 0.2314359993 Vertex 16 0.6935830116 0.5439419746 0.2590880096 Vertex 17 0.6981750131 0.5425440073 0.2817029953 Vertex 18 0.7026360035 0.5316519737 0.2960689962 Vertex 19 0.7058500051 0.5267260075 0.3085480034 Vertex 20 0.7095490098 0.5337790251 0.3253619969 Vertex 21 0.7104460001 0.5344949961 0.3296009898 Vertex 22 0.7158439755 0.5286110044 0.3463560045 Vertex 23 0.7237830162 0.5144050121 0.3689010143 Vertex 24 0.7282400131 0.5028949976 0.3827379942</pre>
mash with 10k triangles	
mesh with 10k triangles	
Geometric modeling	Geometric processing Rasterization Display

ST NY BR K STATE UNIVERSITY OF NEW YORK

Face 1 63 3 4

5 64

7 65 -6

8 65

9 66 8

> 11 67 10

12

Face 13 68 76 15

Face 14 16 68 15

Face 15 17 68 16

63 4

5 65

> 66 -9

66 10

> 11 67

75 13

Face 2 64

Face 3

Face 4

Face 5

Face 6

Face 7

Face 8 10

Face 9 67

Face 12 14

Face 10

Face 11

# Shape Geometry and Editing







# Geology – Terrain Modeling

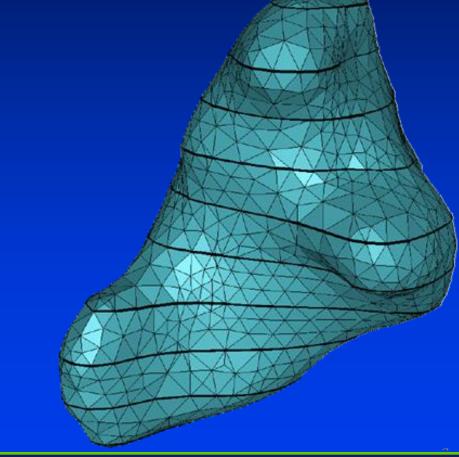


ST NY BR K



# **Reverse Engineering**

Surface reconstruction

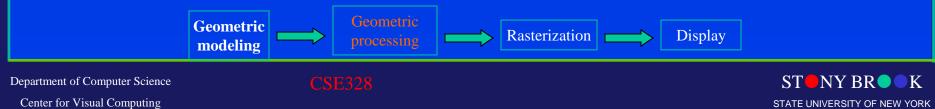


ST NY BR K

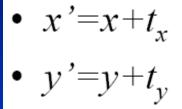


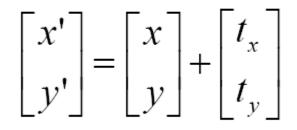
## **Modeling Transformation**

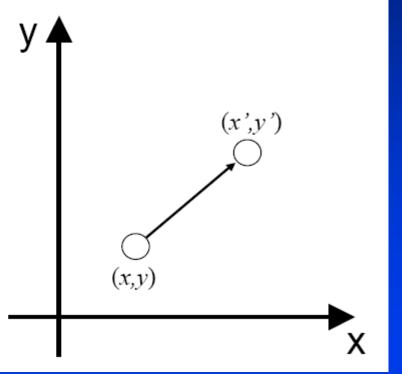
- 3D scene
  - Many 3D models
  - Each one has its own coordinate system object/model coordinates
- Modeling transformation
  - Place the objects in the world coordinate system
  - Translation, scaling, shear, and rotation
- Result:
  - Object/model coordinates (local) -> world coordinates (global))
  - All vertices of scene in shared 3-D "world" coordinate system



- Translation





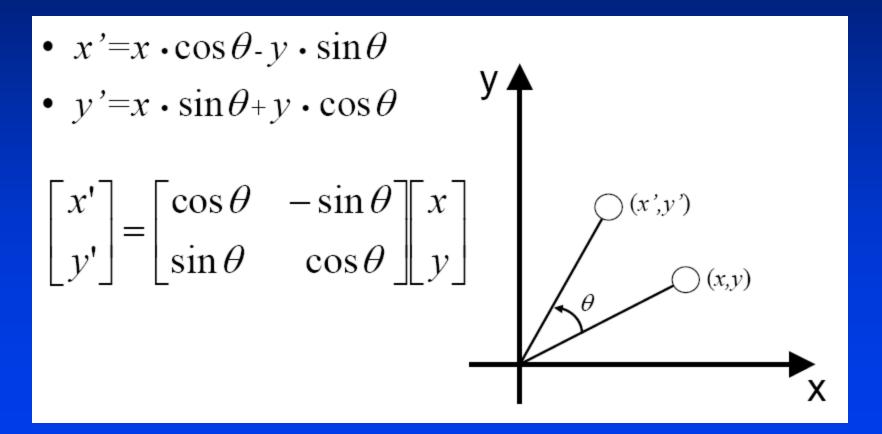


ST NY BR ΟK STATE UNIVERSITY OF NEW YORK





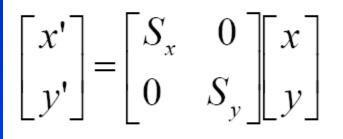
• Rotation

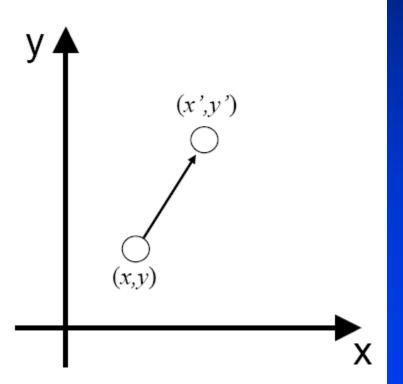






- Scaling
  - $x' = S_x \cdot x$ •  $y' = S_y \cdot y$









• Shearing

• 
$$x'=x+h_x\cdot y$$







• Translation

$$\begin{bmatrix} x' \\ y' \end{bmatrix} = \begin{bmatrix} x \\ y \end{bmatrix} + \begin{bmatrix} t_x \\ t_y \end{bmatrix}$$

Rotation

Scaling

Shearing

$$\begin{bmatrix} x' \\ y' \end{bmatrix} = \begin{bmatrix} \cos\theta & -\sin\theta \\ \sin\theta & \cos\theta \end{bmatrix} \begin{bmatrix} x \\ y \end{bmatrix}$$

$$\begin{bmatrix} x' \\ y' \end{bmatrix} = \begin{bmatrix} S_x & 0 \\ 0 & S_y \end{bmatrix} \begin{bmatrix} x \\ y \end{bmatrix}$$

 $\begin{bmatrix} x' \\ y' \end{bmatrix} = \begin{bmatrix} 1 & h_x \\ 0 & 1 \end{bmatrix} \begin{bmatrix} x \\ y \end{bmatrix}$ 

Can we represent the above transformations in a unified format?



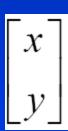


### Homogeneous Coordinates

• Each point (x, y) is represented as (x, y, 1)

- Append a 1 at the end of vector!

- All transformations can be represented as matrix multiplication!
- Composite transformation becomes much easier





### Conventional coordinate

### homogeneous coordinate





# Homogeneous Coordinates

- All transformations can be represented as matrix multiplication!
- Composite transformation becomes much easier!

Department Center fo

$$\begin{bmatrix} x'\\ y'\\ 1 \end{bmatrix} = \begin{bmatrix} 1 & 0 & t_x \\ 0 & 1 & t_y \\ 0 & 0 & 1 \end{bmatrix} \begin{bmatrix} x\\ y\\ 1 \end{bmatrix} \begin{bmatrix} x'\\ y'\\ 1 \end{bmatrix} = \begin{bmatrix} \cos\theta - \sin\theta & 0\\ \sin\theta & \cos\theta & 0\\ 0 & 0 & 1 \end{bmatrix} \begin{bmatrix} x\\ y\\ 1 \end{bmatrix}$$

$$\begin{bmatrix} x'\\ y'\\ 1 \end{bmatrix} = \begin{bmatrix} s_x & 0 & 0\\ 0 & s_y & 0\\ 0 & 0 & 1 \end{bmatrix} \begin{bmatrix} x\\ y\\ 1 \end{bmatrix} \begin{bmatrix} x'\\ y'\\ 1 \end{bmatrix} = \begin{bmatrix} 1 & h_x & 0\\ 0 & 1 & 0\\ 0 & 0 & 1 \end{bmatrix} \begin{bmatrix} x\\ y\\ 1 \end{bmatrix}$$

• Composite transformation

$$\mathbf{y} \qquad \bigcirc \mathbf{P}'' = (x', y'') \\ \mathbf{P}' = (x', y') \\ \mathbf{\Theta} \qquad \bigcirc \mathbf{P} = (x, y) \\ \mathbf{\Theta} \qquad \bigcirc \mathbf{P} = (x,$$

$$\mathbf{P'} = \mathbf{R}(\theta) \cdot \mathbf{P}$$

$$\mathbf{P''} = \mathbf{T}(t_x , t_y) \bullet \mathbf{P'}$$

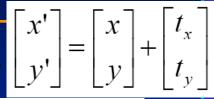
$$\mathbf{P''} = \mathbf{T}(t_x, t_y) \cdot \mathbf{R}(\theta) \cdot \mathbf{P}$$

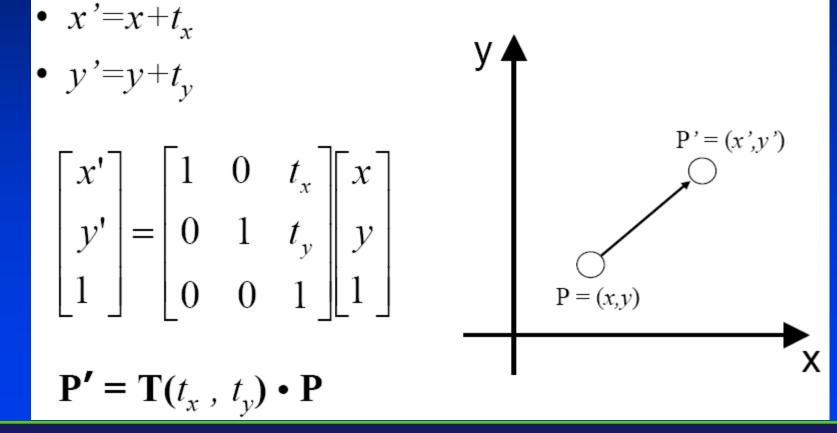
#### Matrix multiplication

Department of Computer Science Center for Visual Computing **CSE328** 



• Transformation in homogeneous coordinates  $\begin{bmatrix} x' \\ y' \end{bmatrix} = \begin{bmatrix} x \\ y \end{bmatrix} + \begin{bmatrix} t_x \\ t_y \end{bmatrix}$ 






Department of Computer Science Center for Visual Computing

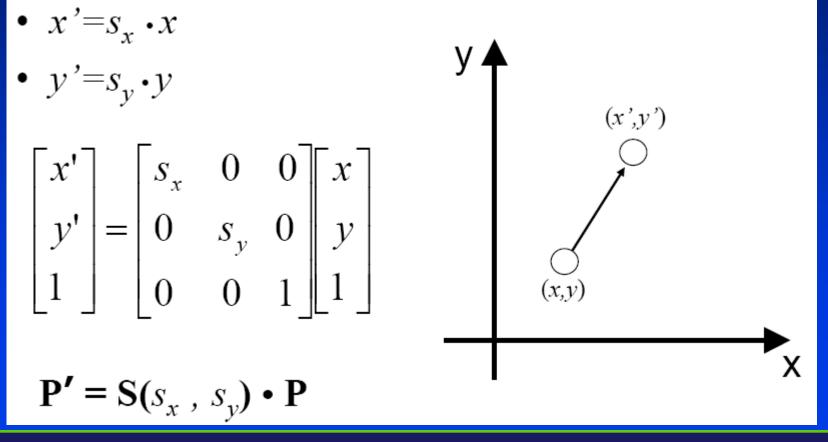
NY BR STATE UNIVERSITY OF NEW YORK

• Rotation in homogeneous coordinates

 $\begin{bmatrix} x' \\ y' \end{bmatrix} = \begin{bmatrix} \cos\theta & -\sin\theta \\ \sin\theta & \cos\theta \end{bmatrix} \begin{bmatrix} x \\ y \end{bmatrix}$ •  $x' = x \cdot \cos \theta \cdot y \cdot \sin \theta$ •  $y' = x \cdot \sin \theta + y \cdot \cos \theta$  $\begin{bmatrix} x' \\ y' \\ 1 \end{bmatrix} = \begin{bmatrix} \cos\theta - \sin\theta & 0 \\ \sin\theta & \cos\theta & 0 \\ 0 & 0 & 1 \end{bmatrix} \begin{bmatrix} x \\ y \\ 1 \end{bmatrix}$ P' = (x', y')х  $\mathbf{P'} = \mathbf{R}(\theta) \cdot \mathbf{P}$ STATE UNIVERSITY OF NEW YORK

• Scaling in homogeneous coordinates



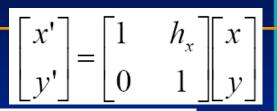




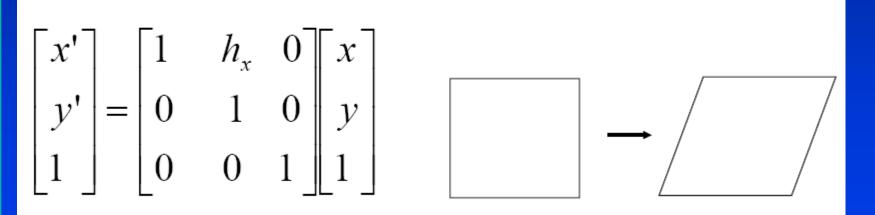
**CSE328** 

ST NY BR K

• Shearing in homogeneous coordinates



- $x'=x+h_x\cdot y$
- *y*'=*y*



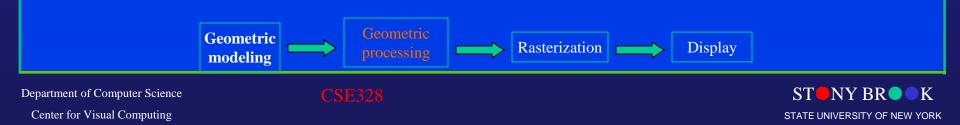
 $\mathbf{P'} = \mathbf{SH}_{\mathbf{v}} \cdot \mathbf{P}$ 

Department of Computer Science Center for Visual Computing **CSE328** 



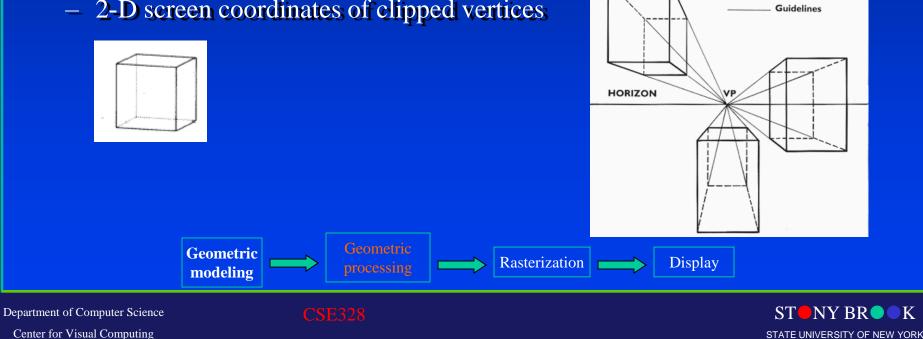
### **Viewing Transformation**

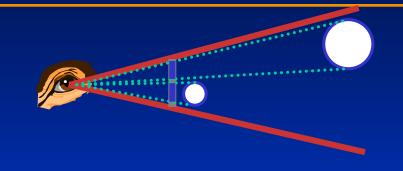
- Rotate & translate the world to lie directly in front of the camera
  - Typically place camera at origin
  - Typically looking down -Z axis
- Result:
  - World coordinates  $\rightarrow$  view coordinates
  - Scene vertices in 3-D "view" or "camera" coordinate system



### Projection

- **Projection transform** •
  - Perspective projection
  - Orthographic projection
- Results •
  - View coordinates -> screen coordinates
  - 2-D screen coordinates of clipped vertices





Actual viewed edges **Hidden edges** 

K

# Basic Topics – Undergraduate

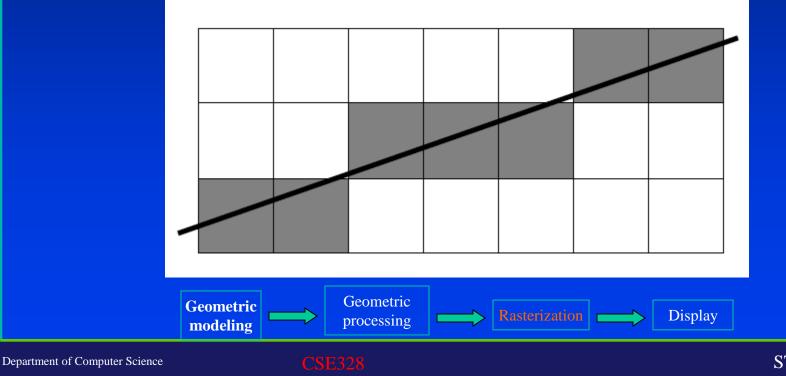
- Hardware, system architecture, raster-scan graphics (rasterization)
- 2D / 3D transformation and viewing
- Ray-casting and ray-tracing
- Interface
- Geometric models
- Color representations
- Hidden object removal
- Illumination models



Department of Computer Science Center for Visual Computing **CSE328** 

### **Rasterization & Display**

 Convert a vertex representation in the view coordinate system to a pixel representation on computer screen



NYBR

STATE UNIVERSITY OF NEW YORK

Center for Visual Computing

### **Texture Mapping and Synthesis**

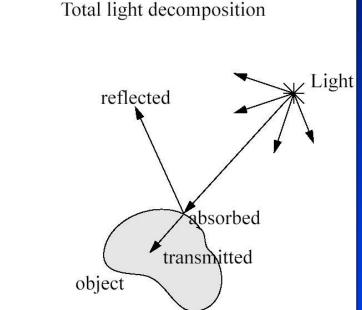


Department of Computer Science Center for Visual Computing **CSE328** 

ST NY BR O K

# **Illumination and Shading**

- Now we'll look at how to shade <u>surfaces</u> to make them look 3D
- We'll see different *shading models*, or frameworks that determine a surface's color at a particular point
   Total light decomposition
- These shading models can be easily modified to incorporate illumination and shading into the volume rendering pipeline
- A shading model checks what the lighting conditions are and then figures out what the surface should look like based on the lighting conditions and the surface parameters:
- Amount of light reflected (and which color(s))
- Amount of light absorbed
- Amount of light transmitted (passed through)



Light = reflected + transmitted + absorbed

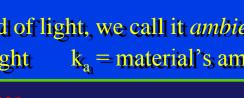
 Thus, we can characterize a surface's shading parameters by how much incoming light that strikes a surface is reflected to the eye, absorbed by the object, and transmitted


Department of Computer Science Center for Visual Computing **CSE328** 

ST NY BR K STATE UNIVERSITY OF NEW YORK

# **Ambient Reflection**

- Ambient reflection refers to reflected light that originally came from the "background" and has no clear source
- Models general level of brightness in the scene
- Accounts for light effects that are difficult to compute (secondary diffuse reflections, etc))
- Constant for all surfaces of a particular object and the directions it is viewed from
- Directionless light
- One of many hacks or kludges used in computer graphics since every ray of light or photon has to come from somewhere!
- Imagine yourself standing in a room with the curtains drawn and the lights off
- Some sunlight will still get through, but it will have bounced off many objects before entering the room
- When an object reflect this kind of light, we call it ambient reflection
- $I_{a_1} = k_{a_1} \cdot I_A$   $I_A =$  ambient light  $k_{a_1} =$  material's ambient reflection coefficient






Ambient-lit sphere

Department of Computer Science Center for Visual Computing **CSE328** 


ST NY BR K STATE UNIVERSITY OF NEW YORK

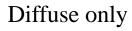
# **Diffuse Reflection**

- Models dullness, roughness of a surface
- Equal light scattering in all directions.
- For example, chalk is a diffuse reflector
- Unlike ambient reflection, diffuse reflection is dependent on the location of the light relative to the object
- So, if we were to move the light from the front of the sphere to the back, there would be little or no diffuse reflection visible on the near side of the sphere
- Compare with ambient light, which has no direction
- With ambient, it doesn't matter where we position the camera since the light source has no true position
- Computer graphics purists don't use ambient lights and instead rely on diffuse light sources to give some minimal light to a scene



#### Ambient & diffuse






**CSE328** 

STATE UNIVERSITY OF NEW YORK

## **Specular Reflection**


- Models reflections on shiny surfaces (polished metal, chrome, plastics, etc.))
- Specular reflection is view-dependent the specular highlight will change as the camera's position changes.
- This implies we need to take into account not only the angle the light source makes with the surface, but the angle the viewing ray makes with the surface
- Example: the image you perceive in a mirror changes as you move around
- Example: the chrome on your car shines in different ways depending on where you stand to look at it








### **Specular Reflection**




Specular & diffuse & ambient




#### Specular & ambient

Department of Computer Science Center for Visual Computing





#### Specular & diffuse





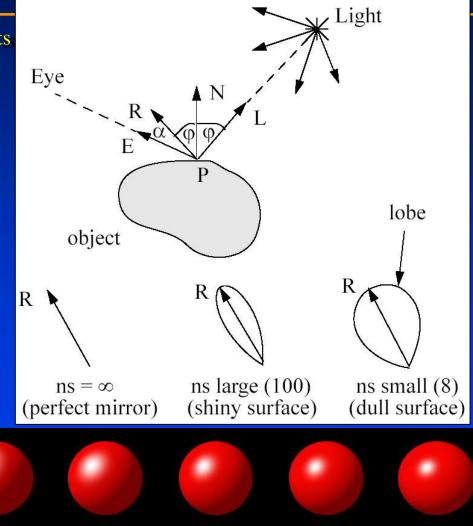
ST NY BR K STATE UNIVERSITY OF NEW YORK

## Specular Reflection

- Ideal specular reflector (perfect mirror) reflects, light only along reflection vector R
- Non-ideal reflectors reflect light in a lobe centered about R
- Phong specular reflection model:

 $I_{s_s} = k_{s_s} I_{I_L} (\cos \alpha)^{ns_s} = k_{s_s} I_{I_L} (E \cdot R)^{ns_s}$ 

- cos(a) models this lobe effect
- The width of the lobe is modeled by Phong exponent ns, it scales cos(a)
- I<sub>L</sub>: intensity of light source
- L: light vector
- R: reflection vector  $= 2 N (N \cdot L) L$
- E: eye vector = (Eye-P)//Eye-P
- a: angle between E and R
- ns: Pliong exponent
- k<sub>s</sub>: specular reflection coefficient



Department of Computer Science Center for Visual Computing

increasing *ns* value

STONY BROK

### **Presentation Outline**

• Programming basics





### **Programming in Graphics**

- Programming languages
  - C/C++
- Graphics library -- a software interface to graphics hardware
  - Easy to use
  - Programs run efficiently
  - Hardware-independent
- Examples:
  - OpenGL
  - DirectX (Microsoft)
  - Java3D



### OpenGL

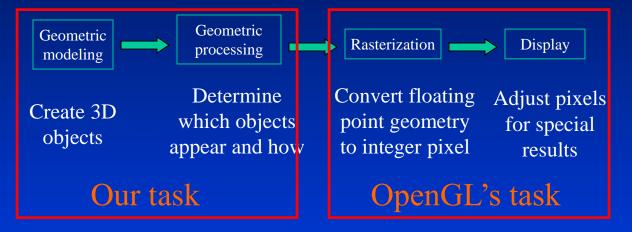
- Contains a library of over 200 functions
- Portable
  - Implementations available for nearly all hardware and operating systems
- Portability  $\rightarrow$  input or windowing are *not* included
  - Options for Windows: GLUT or MFC
  - GLUT = OpenGL Utility Toolkit
  - Implementations of GLUT exist for most computing environments
  - GLUT is portable
- Controlled by the OpenGL Architectural Review Board
  - SGI, IBM, NVIDIA, ATI, .... -- some major players in CG
- <u>www.opengl.org</u>





### Major Elements in OpenGL Programming

• Let us recall the rendering pipeline (which is shown earlier)



- Our focus now becomes: geometric modeling and processing
- Rasterization & display operations are mostly done for us by OpenGL (it also supports certain special rendering effects such as texture mapping and anti-aliasing)



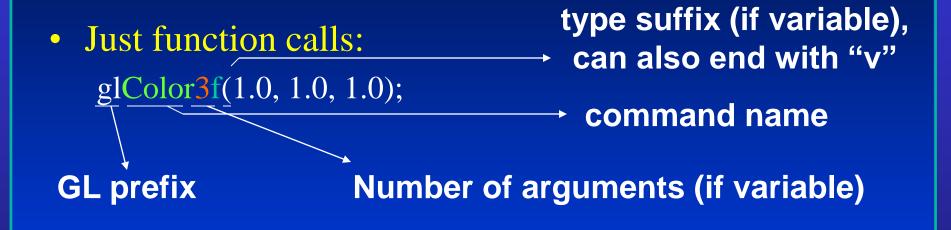
### Major Elements in OpenGL Programming

- Geometric primitives
  - Points, lines, polygons
  - Smooth curves and surfaces rendered in a discrete form
- Appearance
  - Color and material
  - Definition of geometric objects is separate from definition of appearance





### OpenGL Commands: A Quick Look

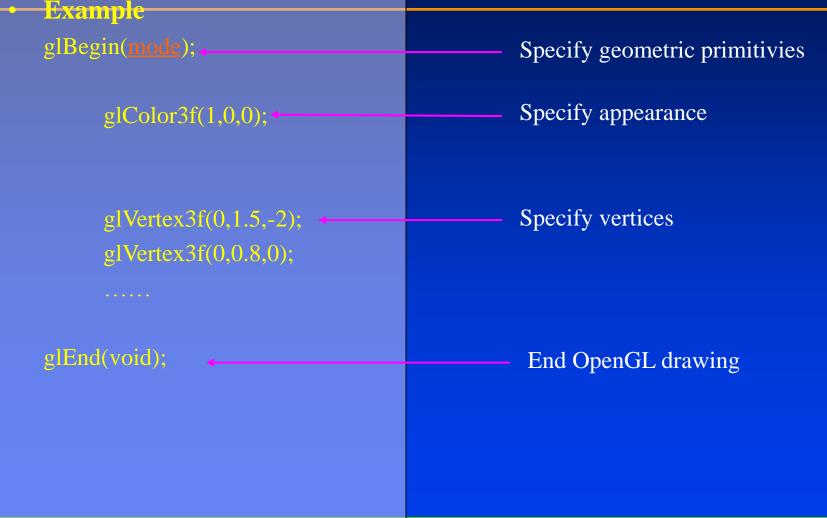


 Same command, different arguments: glColor3b(255,255,255); -- same result







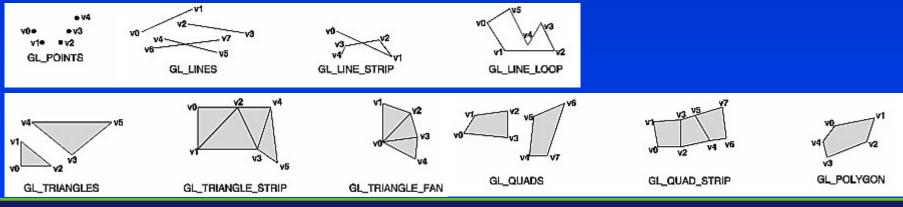


Department of Computer Science Center for Visual Computing **CSE328** 



### **Geometric Primitives Names**

- GL\_POINTS: individual points
- GL\_LINES: pairs of vertices interpreted as individual line segments
- GL\_LINE\_STRIP: series of connected line segments
- GL\_LINE\_LOOP: similar to above, with a segment added between last and first vertices
- GL\_TRIANGLES: triples of vertices interpreted as triangles.
- GL\_TRIANGLE\_STRIP: linked strip of triangles.
- GL\_TRIANGLE\_FAN: linked fan of triangles.
- GL\_QUADS: quadruples of vertices interpreted as four-sided polygons
- GL\_QUAD\_STRIP: linked strip of quadrilaterals
- GL\_POLYGON: boundary of simple, convex polygon

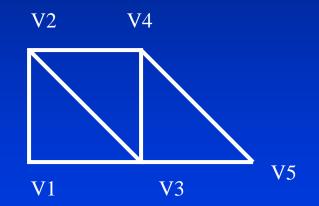


Department of Computer Science Center for Visual Computing **CSE328** 

ST NY BR K STATE UNIVERSITY OF NEW YORK

### **OpenGL** Primitives

• Example glBegin(GL\_TRIANGLE\_STRIP); glColor3f(1,1,1); // color glVertex2f(0,0); // v1 glVertex2f(0,1); // v2 glVertex2f(1,0); // v3 glVertex2f(1,1); // v4 glVertex2f(2,0); // v5 glEnd();



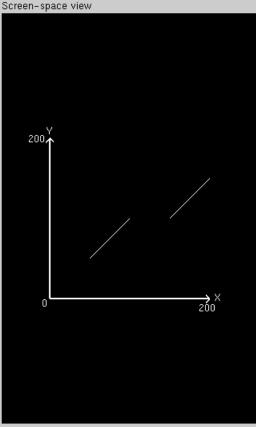




### **OpenGL** Primitives

#### • Demo

#### Shapes



Command manipulation window

glBegin (GL\_LINES); glColor3f (1.00 , 1.00 , 1.00 ); glVertex2f (50.0 , 50.0 ); glVertex2f (100.0 , 100.0 ); glColor3f (1.00 , 1.00 , 1.00 ); glVertex2f (150.0 , 100.0 ); glVertex2f (200.0 , 150.0 ); glEnd();

Click on the arguments and move the mouse to modify values.





- Viewing: specify the view point (camera)
   gluLookAt
- Modeling: place the models
  - glTranslate, glRotate
- Projection: set the lens
  - gluPerspective, gluOrtho2D
- Viewport: set the size of the photos

   gluViewport





• Place the camera

- gluLookAt(eye\_x, eye\_y, eye\_z, // view point cen\_x, cen\_y, cen\_z, // center point up\_x, up\_y, up\_z); // up vector



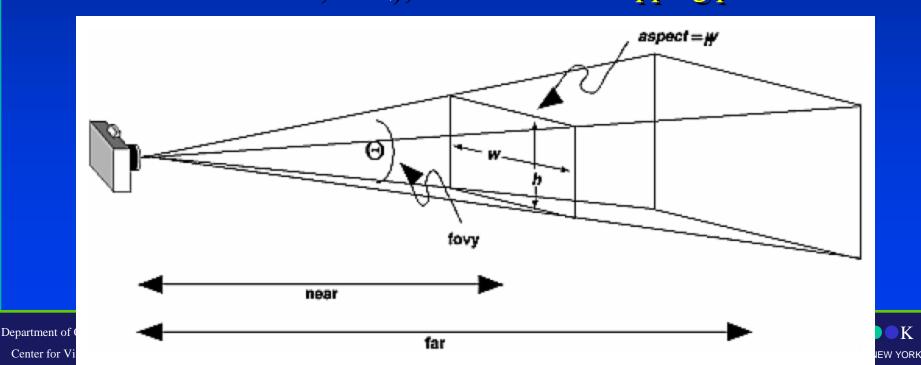




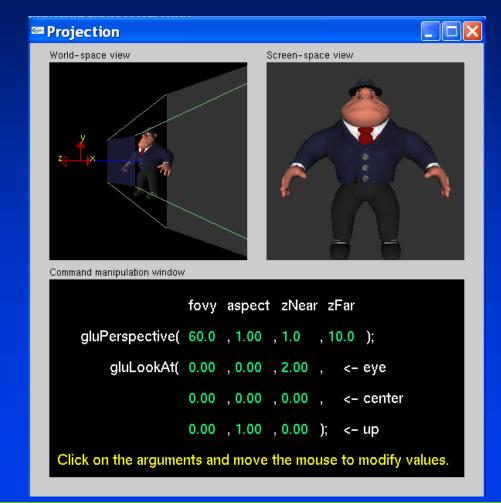
- Set the lens
  - gluPerspective (fovy, // view angle in degrees

aspect, /// aspect ratio of x (width) to y (height) zNear, zFar); // near and far clipping plane

K



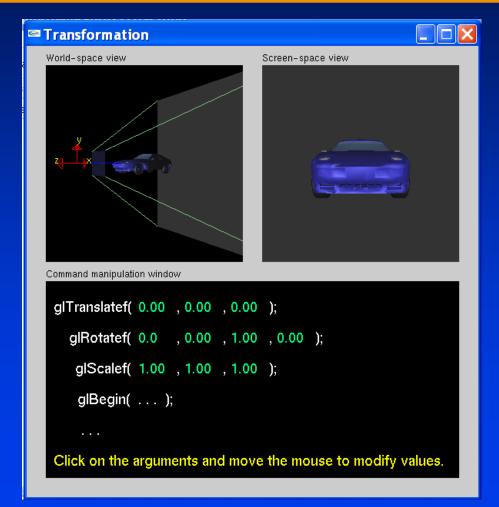
• Demo







• Demo



Department of Computer Science Center for Visual Computing



ST NY BR K

## **OpenGL Reference Books**

- 1. OpenGL Programming Guide
- 2. OpenGL Reference Manual
- 3. Many online resources





### **Primary Topics**

- Overview, applications
- Basic components, history development
- Hardware, system architecture, raster-scan graphics
- Line drawing, scan conversion
- 2D transformation and viewing
- 3D transformation and viewing
- Hierarchical modeling
- Interface
- Geometric models
- Color representations
- Hidden object removal
- Illumination models
- Advanced topics

**CSE328** 



### **Advanced Topics**

#### Geometric Modeling & Processing

- Editing & deformation
  - Interactive
  - Intuitive
  - Natural
- -Variety of tools
  - Boolean
- -User interface
  - 2D sketch
- -Other topics

-----

- Reconstruction
- Parameterization

### Interactive Mesh Deformation

Department of Computer Science Center for Visual Computing

•

CSE32

Courtesy of Microsoft Research Asiastate UNIVERSITY OF NEW YORK

### **Advanced Topics**

#### Computer Animation & Simulation

- -Solving PDEs
- -Speed vs. accuracy
- -Physics/semi-physics
- -Numerical stability
- -Solid
  - Linear: fast, distortion
  - Nonlinear: slow, accurate
- -Fracture
  - Connectivity
  - Topology
- -Fluid

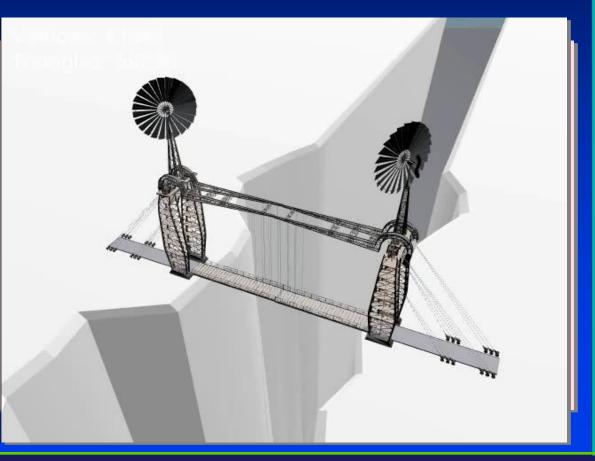
CSE328

Courtesy of Muller, O'brien, Fedkiw et al. STATE UNIVERSITY OF NEW YORK

### **Advanced Topics**

#### • Human-Computer Interaction, Virtual Reality

- -Dynamic manipulation
- Computational power
- -Low-end devices







# **Other Advanced Topics**

- Programmable graphics hardware
- Visualization
- Medical Imaging
- Non-photorealistic rendering
- Image-based rendering
- Each topic can be a course of its own!!!

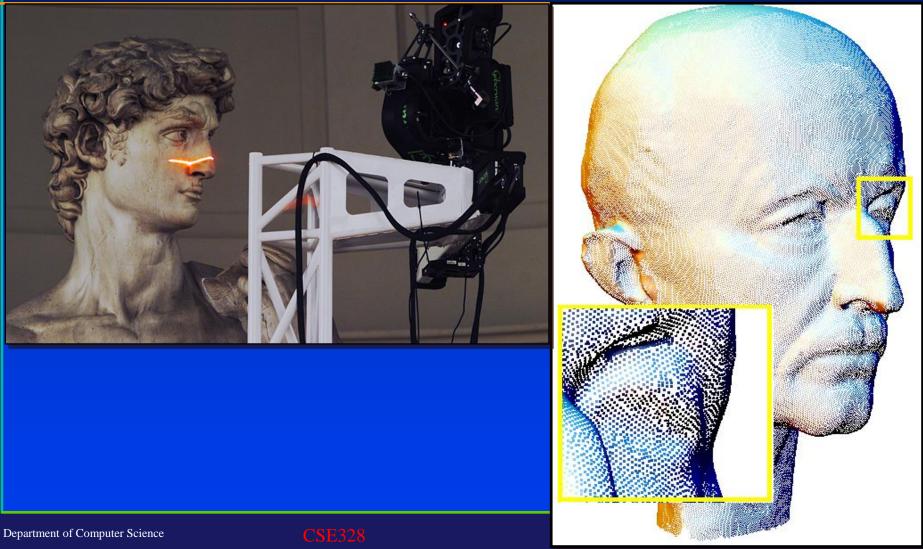


Department of Computer Science Center for Visual Computing

••••



#### **Point Cloud Modeling/Rendering**

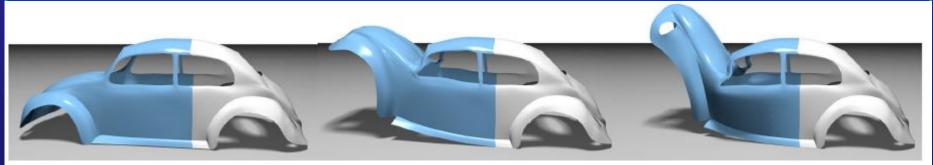


Center for Visual Computing

STATE UNIVERSITY OF NEW YORK

#### **Shape Deformation**

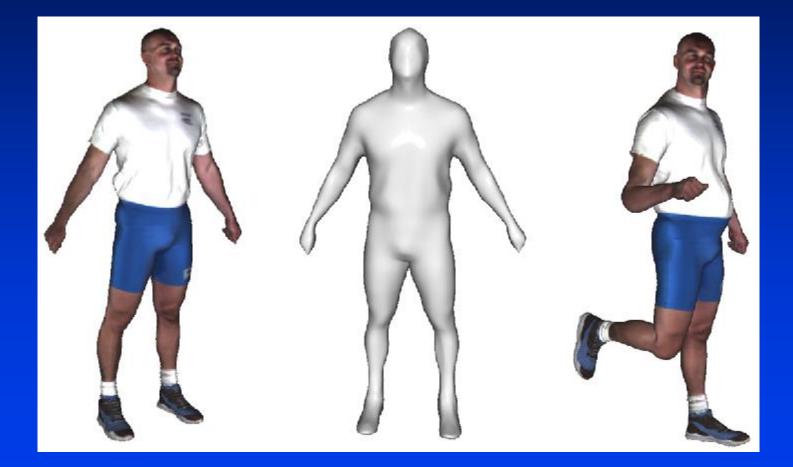









#### Motion Synthesis (Animation)







# **Collision Handling**



#### Natural Phenomena







# Facial Expression Acquisition and Synthesis




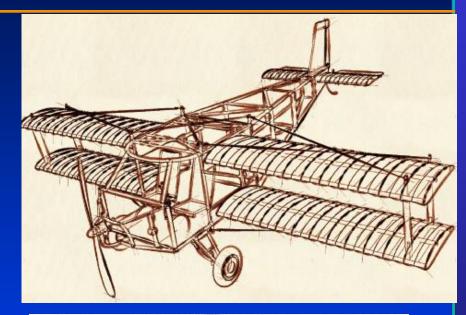
Department of Computer Science Center for Visual Computing **CSE328** 

ST NY BR K

#### **Non-Photorealistic Rendering**









Center

# Computer Art with Physical Interface





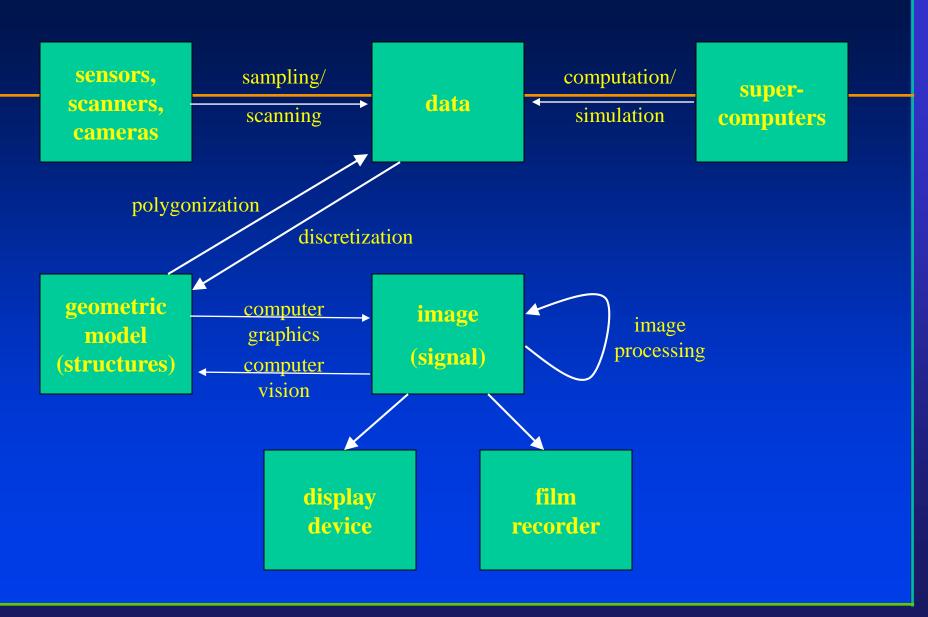
ST NY BR K



# **Related Fields**

- Computer graphics (image synthesis)
  - Generate images from complex multivariate datasets
- Image processing, signal processing
- Image understanding (pattern recognition)
  - Interpret image data
- Computational vision
- Human-computer interaction
  - Mechanisms to communicate, use, perceive visual information
- Computer-aided design
- Neurological/physiological studies on human brain and our visual system





Department of Computer Science Center for Visual Computing ST NY BR K

#### **Presentation Outline**

• Modern Approach for Computer Graphics





#### What Are Our Ultimate Goals?

- A large variety of datasets (acquired via scanning devices, super-computer simulation, mathematical descriptions, etc.)
- A pipeline of data processing that consists of data modeling (reconstruction), representation, manipulation (rigid transformation or deformation), classification (segmentation), feature extraction, simulation, analysis, visual display, conversion, storage, etc.
- Visual information processing



#### What Are Our Ultimate Goals?

- Datasets that are huge, multi-dimensional, timeevolving, unstructured, multi-attributes (geometric info. + material distributions), scattered (both temporal and spatial)....
- We are investigating mathematical tools and computational techniques for data modeling, reconstruction, manipulation, simulation, analysis, and display





# Challenges

- TOO MUCH data
- The number of data sources keeps increasing
- Sensor quality and resolution are increasing
- Existing instruments are still available
- The speed of supercomputer is faster than ever
- We must do something (besides collecting and storing the datasets)
- We must deal with the huge datasets effectively
- Visual communication, improve our visual interaction with data



# Challenges

- Data-driving, scientific computing to steer calculations
- Real-time interaction with computer and data experimentation
- Drive and gain insight into the scientific discovery process





#### **Computer Graphics Pipeline**

- Data acquisition and representation
- Modeling data and their (time-varying) behaviors (e.g., physical experiments or computational simulations)
- Graphics system for data rendering
- Image-based techniques





#### **Data Sources**

- Scanned, computed, modeled data
- The first process is data-gathering
- Large variety of data sources
- Extremely large-scale datasets





# Data Acquisition and Processing

- Pixels and voxels
- Regular & irregular grids
- Numerical simulations
- Surface or volumetric data
- Scalar, vector, tensor data with multiple attributes
- Higher-dimensional and/or time-varying data
- Popular techniques
  - Contouring, iso-surfaces, triangulation, marching cubes, slicing, segmentation, volume rendering, reconstruction
- Image-based processing techniques

- Sampling, filtering, anti-aliasing, image analysis and manipulation



## **Information Domain**

- Sciences (e.g., statistics, physics)
- Engineering (e.g., empirical observations for quality control)
- Social events (e.g., population census)
- Economic activities (e.g., stock trading)
- Medicine (e.g., computed tomograph (CT), magnetic resonance imaging (MRI), X-rays, ultrasound, various imaging modalities)
- Geology





# **Information Domain**

- Biology (e.g., electronic microscopes, DNA sequences, molecular models, drug design)
- Computer-based simulations (e.g., computational fluid dynamics, differential equation solver, finite element analysis)
- Satellite data (e.g., earth resource, military intelligence, weather and atmospheric data)
- Spacecraft data (e.g., planetary data)
- Radio telescope, atmospheric radar, ocean sonar, etc.
- Instrumental devices recording geophysical and seismic activities (e.g., earthquake)



# **Graphics and Visualization**

- Data acquisition, representation, and modeling
- Imaging processing
- Visualization (displaying) methods and algorithms
- More advanced research topics



#### Pathway to Success

- Highly-motivated
- Hard-working
- Start as soon as possible
- Communicate with the instructor on a regular basis
- Actively interact with your fellow students
- Visit university libraries frequently (online resources)
- Read as many papers as possible





#### **Computer Graphics**

- "The purpose of scientific computing is insight, not numbers," by Richard Hamming many years ago
- These fields are all within computer science and engineering, yet computer graphics spans multidisciplines
- Computer Graphics (another definition)

   Application of computers to the disciplines of sciences/engineering



#### **Computer Graphics**

• Computer Graphics is application-driven, so what are its applications?







# Applications

- Simulation and training: flight, driving
- Scientific visualization: weather, natural phenomena, physical process, chemical reaction, nuclear process
- Science: Mathematics, physics (differential equations) biology (molecular dynamics, structural biology)
- Environments sciences
- Engineering (computational fluid dynamics)
- Computer-aided design/manufacturing (CAD/CAM): architecture, mechanical part, electrical design (VLSI)



# Applications

- Art and Entertainment, animation, commercial advertising, movies, games, and video
- Education, and graphical presentation
- Medicine: 3D medical imaging and analysis
- Financial world
- Law
- WWW: graphical design and e-commerce
- Communications, interface, interaction
- Military
- Others: geographic information system, graphical user interfaces, image and geometric databases, virtual reality, etc.



# **Key Components**

- Modeling: representation choices of different models
- Rendering: simulating light and shadow, camera control, visibility, discretization of models
- HCI (human-computer interface): specialized I/O devices, graphical user interfaces
- Animation: lifelike characters, natural phenomena, surrounding environments






# Conclusions

- Bigger picture about Computer Graphics
  - Animation, computer-aided design, medical application, entertainment, and other applications relevant to Computer Graphics
  - Key components for undergraduates
  - Advanced topics for senior undergraduates, and graduate research
- Graphics rendering pipeline
  - Geometric modeling
  - Modeling/viewing transformation
  - Rasterization & Display
- Programming basics
  - OpenGL



#### **Other Graphics Textbooks**

- Earlier versions are also available
- Computer Graphics with OpenGL, 4th Edition, Donald Hearn and M. Pauline Baker and Warren R. Carithers, Prentice Hall, 2005.
- Computer Graphics: Principles and Practice, 2<sup>nd</sup> edition, Foley, van Dam, Feiner, and Hughes, Addison-Wesley Professional, 1995
- Many other textbooks and/or reference books are available in bookstores....





ST NY BR K STATE UNIVERSITY OF NEW YORK

Department of Computer Science Center for Visual Computing