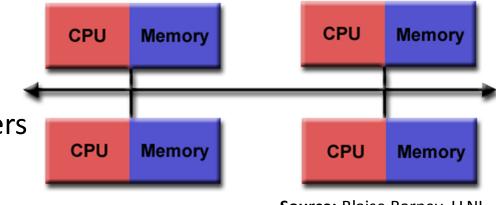
CSE 590: Special Topics Course (Supercomputing)

Lecture 5 (The Message Passing Interface)

Rezaul A. Chowdhury Department of Computer Science SUNY Stony Brook Spring 2012

Principles of Message-Passing Programming

- One of the oldest and most
 widely used approaches for
 programming parallel computers
- Two key attributes
 - Assumes a partitioned address space
 - Supports only explicit parallelism
- Two immediate implications of partitioned address space
 - Data must be explicitly partitioned and placed to appropriate partitions
 - Each interaction (read-only and read/write) requires
 cooperation between two processes: process that has the
 data, and the one that wants to access the data



Source: Blaise Barney, LLNL

Structure of Message-Passing Programs

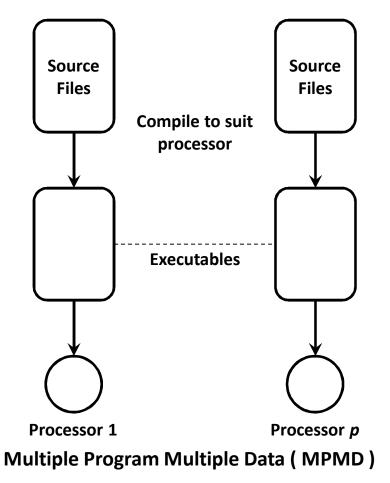
Asynchronous

- All concurrent tasks execute asynchronously
- Most general (can implement any parallel algorithm)
- Can be difficult to reason about
- Can have non-deterministic behavior due to races

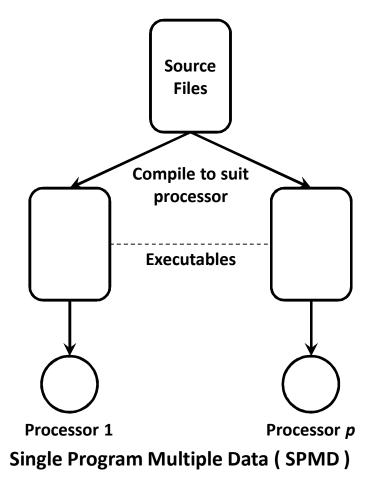
Loosly Synchronous

- A good compromise between synchronous and asynchronous
- Tasks or subset of tasks synchronize to interact
- Between the interactions tasks execute asynchronously
- Easy to reason about these programs

Structure of Message-Passing Programs



- Ultimate flexibility in parallel programming
- Unscalable



- Most message-passing programs
- Loosely synchronous or completely asynchronous

The Building Blocks: Send & Receive Operations

send(&data, n, dest):

Send *n* items pointed to by &*data* to a processor with id *dest*

receive(&data, n, src):

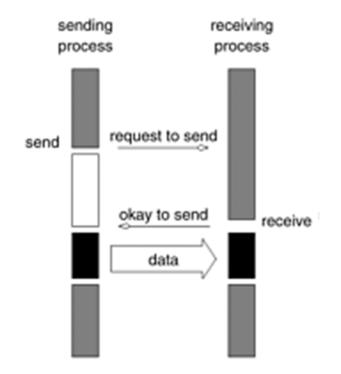
Receive *n* items from a processor with id *src* to location pointed to by &*data*

But wait! What P1 prints when P0 and P1 execute the following code?

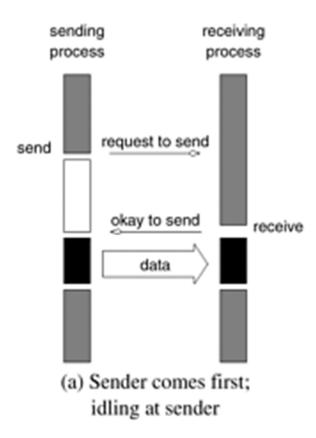
```
1 P0 P1
2
3 a = 100; receive(&a, 1, 0)
4 send(&a, 1, 1); printf("%d\n", a);
5 a=0;
```

Source: Grama et al., "Introduction to Parallel Computing", 2nd Edition

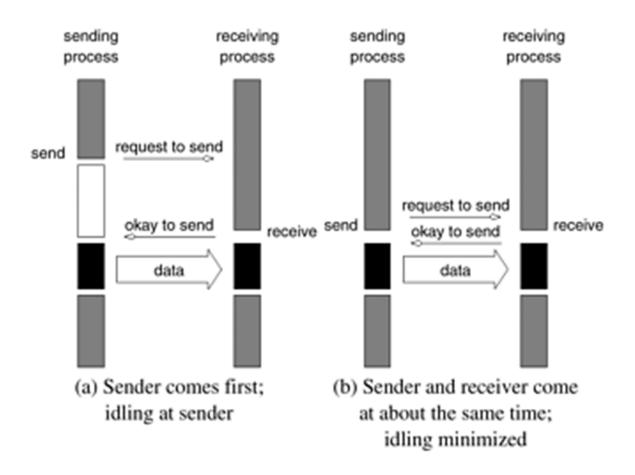
Sending operation waits until the matching receive operation is encountered at the receiving process, and data transfer is complete.



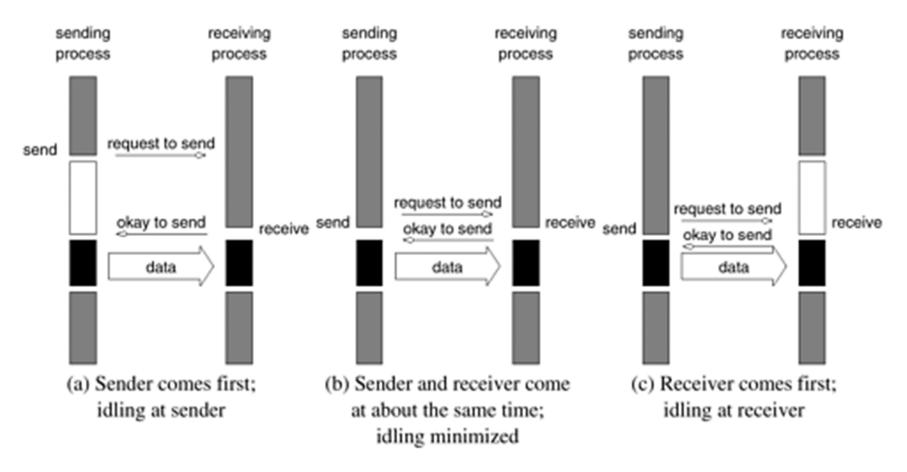
May lead to idling:



May lead to idling:

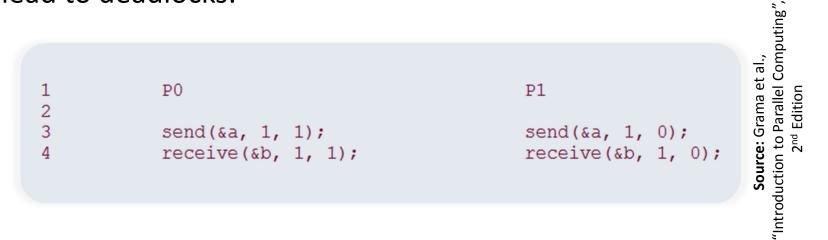


May lead to idling:



Source: Grama et al., "Introduction to Parallel Computing", 2nd Edition

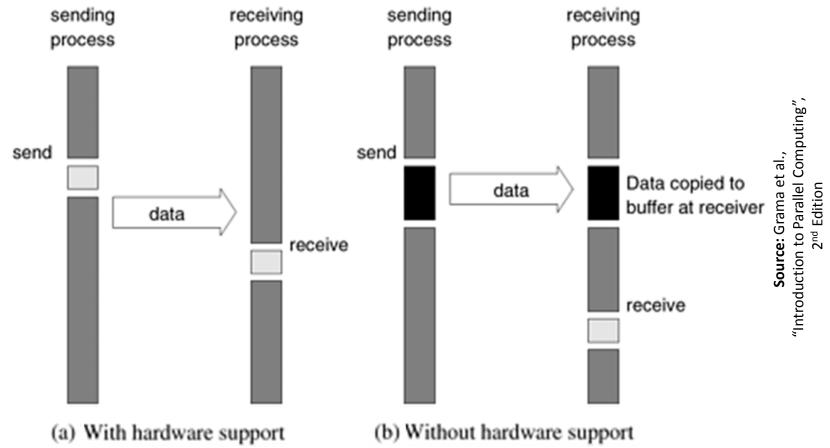
May lead to deadlocks:



- The send at P0 waits for the matching receive at P1
- The send at P1 waits for the matching receive at P0

- Sending operation waits until data is copied into a pre-allocated communication buffer at the sending process
- Data is first copied into a buffer at the receiving process as well,

from where data is copied to the target location by the receiver



Finite buffers lead to delays:

```
1 P0 P1
2
3 for (i = 0; i < 1000; i++) { for (i = 0; i < 1000; i++) {
4      produce_data(&a); receive(&a, 1, 0);
5      send(&a, 1, 1); consume_data(&a);
6    }
</pre>
```

Source: Grama et al., "Introduction to Parallel Computing", 2nd Edition

- What happens if the sender's buffer can only hold 10 items?

May still lead to deadlocks:

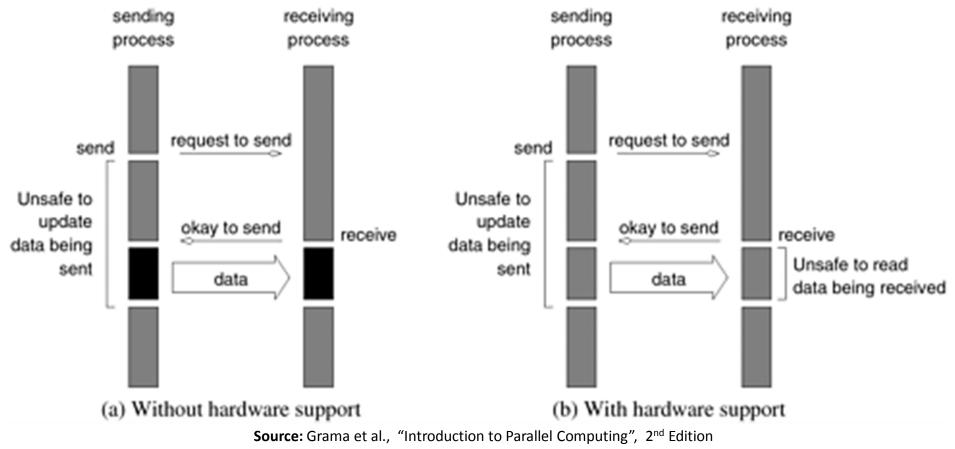


Source: Grama et al., "Introduction to Parallel Computing", 2nd Edition

Blocks because the receive calls are always blocking in order to ensure consistency

- Sending operation posts a pending message and returns
- When the corresponding receive is posted data transfer starts
- When data transfer is complete the check-status operation

indicates that it is safe to touch the data



Non-Blocking Buffered Send / Receive

- Sending operation initiates a DMA (Direct Memory Access) operation and returns immediately
- Data becomes safe as soon as the DMA operation completes
- The receiver initiates a transfer from sender's buffer to receiver's target location
- Reduces the time during which the data is unsafe to touch

Possible Protocols for Send & Receive Operations

Blocking Operations Non–Blocking Operations Sending process Sending process returns after initiating returns after data DMA transfer to Buffered has been copied buffer. This operation into communication may not be buffer completed on return Sending process blocks until Non-Buffered matching receive operation has been encountered

> Send and Receive semantics assured by corresponding operation

Programmer must explicitly ensure semantics by polling to verify completion

Source: Grama et al., "Introduction to Parallel Computing", 2nd Edition

The Minimal Set of MPI Routines

- The MPI library contains over 125 routines
- But fully functional message-passing programs can be written using only the following 6 MPI routines

MPI_Init	Initializes MPI.
MPI_Finalize	Terminates MPI.
MPI_Comm_size	Determines the number of processes.
MPI_Comm_rank	Determines the label of the calling process.
MPI_Send	Sends a message.
MPI_Recv	Receives a message.

- All 6 functions return *MPI_SUCCESS* upon successful completion, otherwise return an implementation-defined error code
- All MPI routines, data-types and constants are prefixed by MPI_
- All of them are defined in *mpi.h* (for C/C++)

Starting and Terminating the MPI Library



- Both MPI_Init and MPI_Finalize must be called by all processes
- Command line should be processed only after MPI_Init
- No MPI function may be called after MPI_Finalize

Communicators

- A communicator defines the scope of a communication operation
- Each process included in the communicator has a rank associated with the communicator
- By default, all processes are included in a communicator called *MPI_COMM_WORLD*, and each process is given a unique rank between 0 and *p* 1, where *p* is the number of processes
- Additional communicator can be created for groups of processes
- To get the size of a communicator:

int MPI_Comm_size(MPI_Comm comm, int *size)

To get the rank of a process associated with a communicator:

int MPI_Comm_rank(MPI_Comm comm, int *rank)

Communicators

1. #include < mpi.h >

2.

3. *main(int* argc, *char* *argv[])

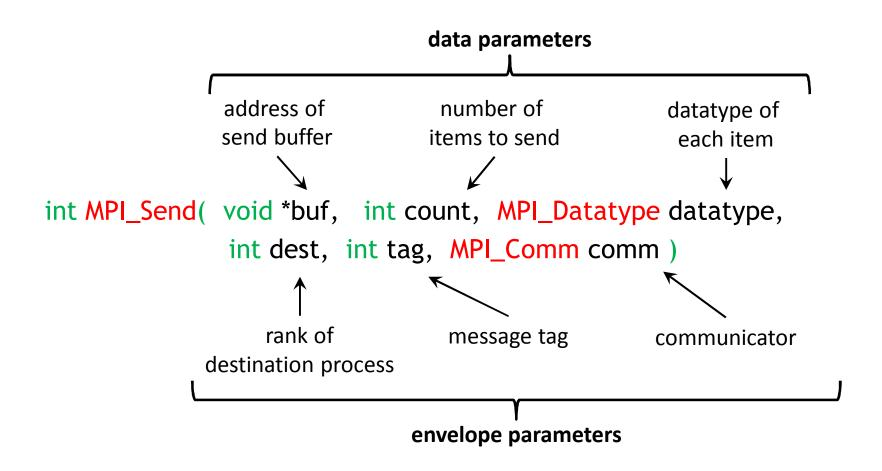
4. {

- 5. *int* p, myrank;
- 6. MPI_Init(&argc, &argv);
- 7. MPI_Comm_size(MPI_COMM_WORLD, &p);
- 8. MPI_Comm_rank(MPI_COMM_WORLD, & myrank);
- 9. *printf*("This is process %d out of %d!\n", p, myrank);

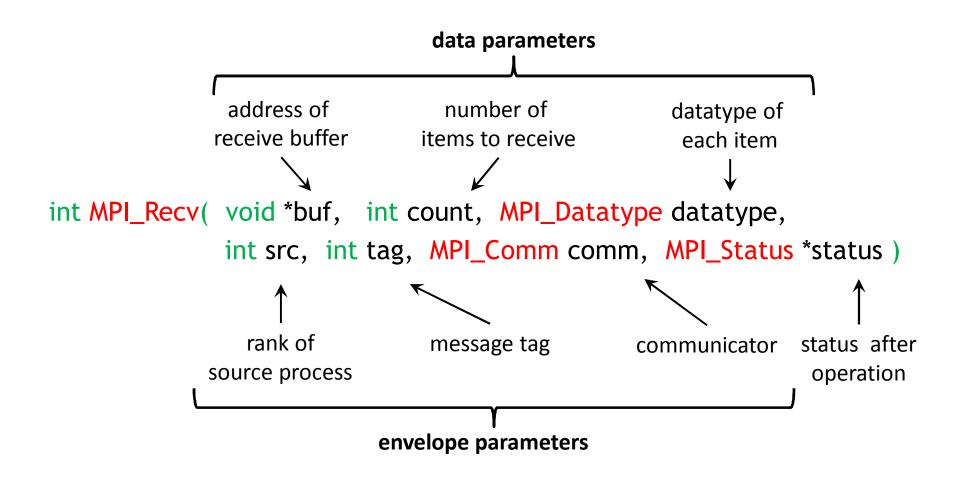
10. MPI_Finalize();

11. }

MPI Standard Blocking Send Format



MPI Standard Blocking Receive Format



<u>MPI Datatypes</u>

MPI Datatype	C Datatype
MPI_CHAR	signed char
MPI_SHORT	signed short int
MPI_INT	signed int
MPI_LONG	signed long int
MPI_UNSIGNED_CHAR	unsigned char
MPI_UNSIGNED_SHORT	unsigned short int
MPI_UNSIGNED	unsigned int
MPI_UNSIGNED_LONG	unsigned long int
MPI_FLOAT	float
MPI_DOUBLE	double
MPI_LONG_DOUBLE	long double
MPI_BYTE	
MPI_PACKED	

Blocking Send/Receive between Two Processes

- 1. #include < mpi.h >
- 2.
- 3. *main(int* argc, *char* *argv[])
- 4. {
- 5. *int* myrank, v = 121;
- 6. MPI_Status status;
- 7. MPI_Init(&argc, &argv);
- 8. MPI_Comm_rank(MPI_COMM_WORLD, &myrank);

```
9. if (myrank == 0) {
```

- 10. *MPI_Send*(&v, 1, MPI_INT, 1, MPI_ANY_TAG, MPI_COMM_WORLD);
- 11. printf("Process %d sent %d!\n", p, myrank, v);
- 12. } *else if* (myrank == 1) {
- 13. MPI_Recv(&v, 1, MPI_INT, 1, MPI_ANY_TAG, MPI_COMM_WORLD, &status);
- 14. *printf*("Process %d received %d!\n", p, myrank, v);
- 15. }
- 16. MPI_Finalize();
- 17. }

Non-Blocking Send / Receive

The MPI_Request object is used as an argument to the following two functions to identify the operation whose status we want to query or to wait for its completion.

int MPI_Test(MPI_Request *req, int *flag, MPI_Status *status)

 Returns *flag = 1, if the operation associated with *req has completed, otherwise returns *flag = 0

int MPI_Wait(MPI_Request *req, MPI_Status *status)

Waits until the operation associated with *req completes

Non-Blocking Send and Blocking Receive

- 1. #include < mpi.h >
- 2.
- 3. *main(int* argc, *char* *argv[])
- 4. {
- 5. *int* myrank, v = 121;
- 6. MPI_Status status;
- 7. MPI_Request req;
- 8. MPI_Init(&argc, &argv);
- 9. MPI_Comm_rank(MPI_COMM_WORLD, &myrank);

```
10. if ( myrank == 0 ) {
```

- 11. MPI_Isend(&v, 1, MPI_INT, 1, MPI_ANY_TAG, MPI_COMM_WORLD, &req);
- 12. *compute*(); /* but do not modify v */
- 13. MPI_Wait(&req, &status);
- 14. } else if (myrank == 1) MPI_Recv(&v, 1, MPI_INT, 1, MPI_ANY_TAG, MPI_COMM_WORLD, &status);
- 15. MPI_Finalize();
- 16. }

Non-Blocking Send/Receive

- 1. #include < mpi.h >
- 2. *main(int* argc, *char* *argv[])
- 3. {
- 4. *int* myrank, v = 121;
- 5. MPI_Status status;
- 6. MPI_Request req;
- 7. MPI_Init(&argc, &argv);
- 8. MPI_Comm_rank(MPI_COMM_WORLD, &myrank);

```
9. if (myrank == 0) {
```

- 10. *MPI_Isend*(&v, 1, MPI_INT, 1, MPI_ANY_TAG, MPI_COMM_WORLD, &req);
- 11. *compute*(); /* but do not modify v */
- 12. MPI_Wait(&req, &status);

```
13. } else if ( myrank == 1 ) {
```

- 14. *MPI_Irecv*(&v, 1, MPI_INT, 1, MPI_ANY_TAG, MPI_COMM_WORLD, &req);
- 15. *compute*(); /* but do not read or modify v */
- 16. MPI_Wait(&req, &status);
- 17. }
- 18. MPI_Finalize();
- 19. }

<u>MPI Collective Communication & Computation</u> <u>Operations</u>

Synchronization

Barrier

Data Movement

- Broadcast
- Scatter
- Gather
- All-to-all

Global Computation

- Reduce

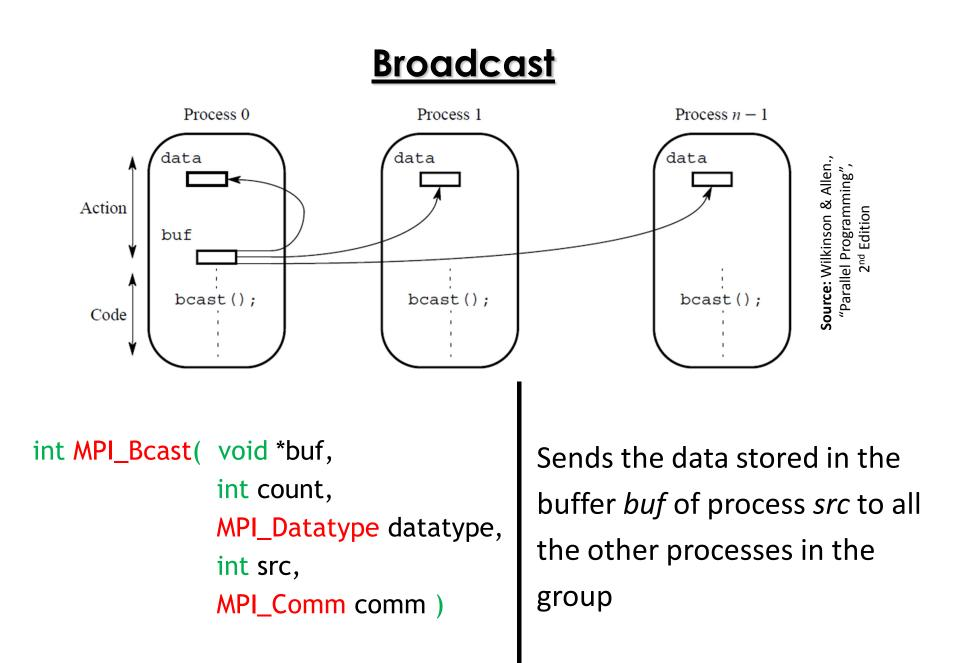
- These routines must be
- called by all processes in
- the communication group

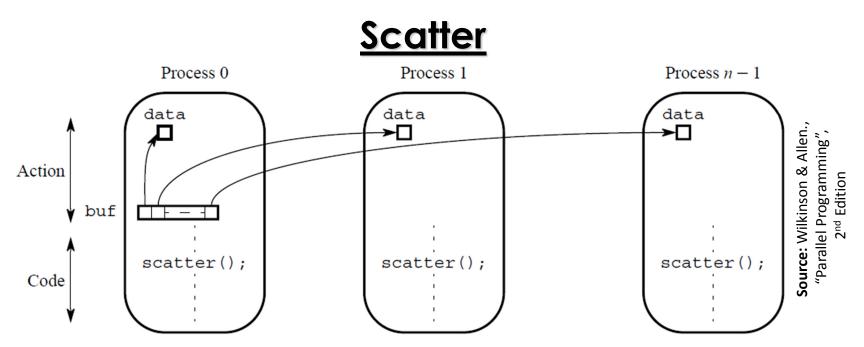
– Scan

Barrier Synchronization

int MPI_Barrier(MPI_Comm comm)

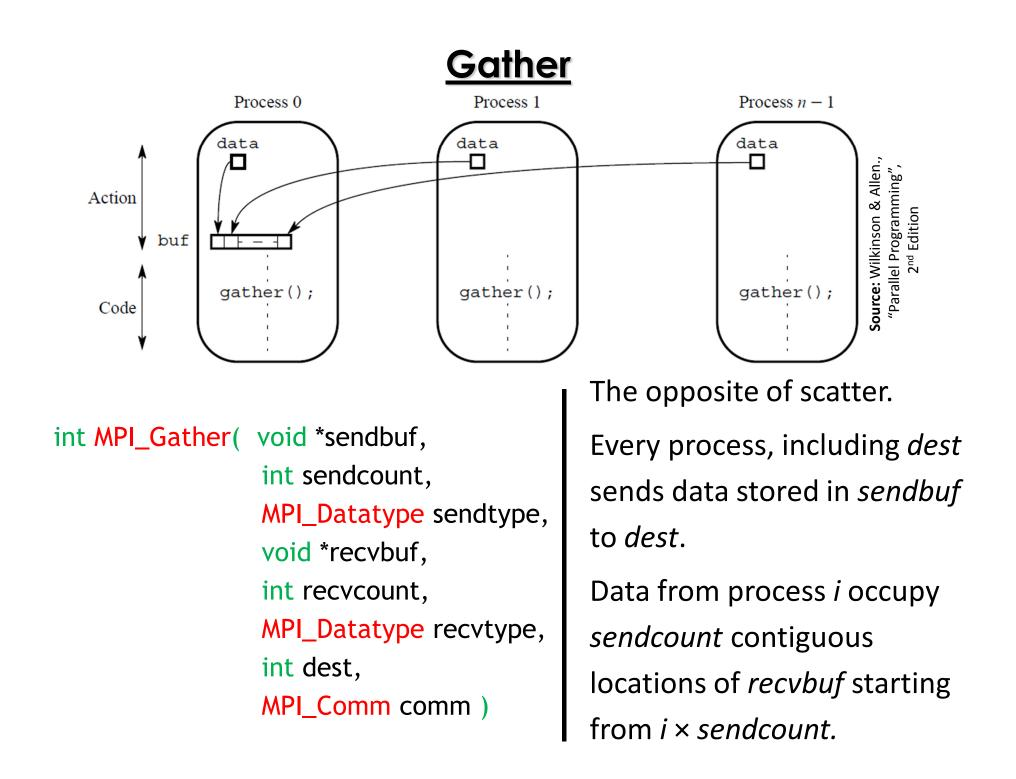
Returns only after all processes in the communication group have called this function

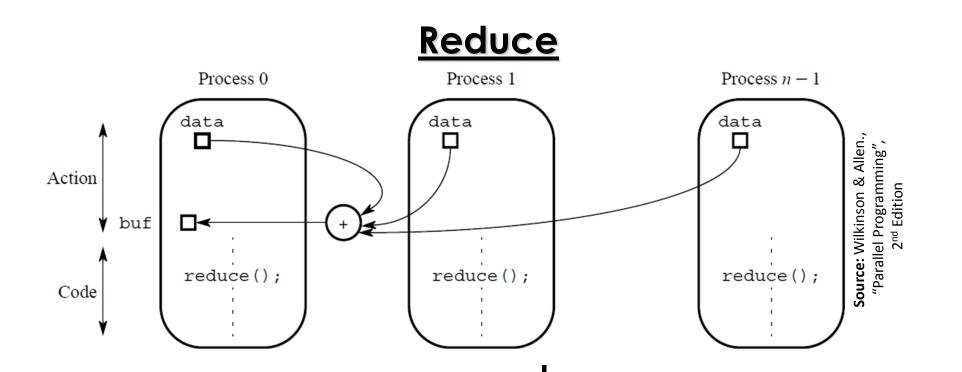




The *src* process sends a different part of *sendbuf* to each process, including itself. Process *i* receives *sendcount* contiguous elements starting from *i* × *sendcount*. The received data are stored

in *recvbuf*.





int MPI_Reduce(void *sendbuf, void *recvbuf, int count, MPI_Datatype datatype, MPI_Op op, int dest, MPI_Comm comm)

Combines the elements stored in *sendbuf* of each process using the operation *op*, and stores the combined values in *recvbuf* of the process with rank *dest*.

<u>Reduce</u>

MPI_Reduce(vals, sums, 4, MPI_INT, MPI_SUM, 0, MPI_COMM_WORLD)

P ₀	<i>a</i> ₀	b ₀	<i>c</i> ₀	<i>d</i> ₀	$a_0 + a_1 + a_2 + a_3$	$b_0 + b_1 + b_2 + b_3$	$c_0 + c_1 + c_2 + c_3$	$d_0 + d_1 + d_2 + d_3$
<i>P</i> ₁	<i>a</i> ₁	b ₁	<i>c</i> ₁	<i>d</i> ₁				
P ₂	a2	<i>b</i> ₂	<i>c</i> ₂	<i>d</i> ₂				
P ₃	<i>a</i> ₃	<i>b</i> ₃	<i>C</i> ₃	<i>d</i> ₃	 			

Predefined Reduction Operations

Operation	Meaning	Datatypes
MPI_MAX	Maximum	C integers and floating point
MPI_MIN	Minimum	C integers and floating point
MPI_SUM	Sum	C integers and floating point
MPI_PROD	Product	C integers and floating point
MPI_LAND	Logical AND	C integers
MPI_BAND	Bit-wise AND	C integers and byte
MPI_LOR	Logical OR	C integers
MPI_BOR	Bit-wise OR	C integers and byte
MPI_LXOR	Logical XOR	C integers
MPI_BXOR	Bit-wise XOR	C integers and byte
MPI_MAXLOC	max-min value-location	Data-pairs
MPI_MINLOC	min-min value-location	Data-pairs

<u>Scan / Prefix</u>

int MPI_Scan(void *sendbuf, void *recvbuf, int count, MPI_Datatype datatype, MPI_Op op, MPI_Comm comm)

Performs a prefix reduction of the data stored in *sendbuf* at each process and returns the results in *recvbuf* of the process with rank *dest*.

P ₀	<i>a</i> ₀	b ₀	<i>c</i> ₀	d ₀		<i>a</i> ₀	b _o	<i>c</i> ₀	d ₀
P ₁	<i>a</i> ₁	b ₁	<i>c</i> ₁	d_1	\sum	<i>a</i> ₀ + <i>a</i> ₁	<i>b</i> ₀ + <i>b</i> ₁	<i>c</i> ₀ + <i>c</i> ₁	$d_0 + d_1$
P ₂	<i>a</i> ₂	<i>b</i> ₂	<i>c</i> ₂	<i>d</i> ₂	/	$a_0 + a_1 + a_2$	$b_0 + b_1 + b_2$	<i>c</i> ₀ + <i>c</i> ₁ + <i>c</i> ₂	$d_0 + d_1 + d_2$
P ₃	<i>a</i> ₃	<i>b</i> ₃	<i>C</i> ₃	<i>d</i> ₃	7	$a_0 + a_1 + a_2 + a_3$	$b_0 + b_1 + b_2 + b_3$	$c_0 + c_1 + c_2 + c_3$	$d_0 + d_1 + d_2 + d_3$

MPI_Scan(vals, sums, 4, MPI_INT, MPI_SUM, MPI_COMM_WORLD)